JANUARY 14, 2014

ASSET-BACKED SECURITIES



#### **NEW ISSUE REPORT**

# Fondo de Titulización de Activos PYMES Santander 7

ABS/SME Loans/Spain

#### **Closing Date**

28 November 2013

#### **Table of Contents**

DEFINITIVE RATINGS	1
ASSET SUMMARY	1
LIABILITIES, CREDIT ENHANCEMENT AN	۱D
LIQUIDITY	2
COUNTERPARTIES	2
MOODY'S VIEW	3
COMPOSITE V SCORE	4
STRENGTHS AND CONCERNS	5
STRUCTURE, LEGAL ASPECTS AND	
ASSOCIATED RISKS	6
ORIGINATOR PROFILE, SERVICER PROF	ILE
AND OPERATING RISKS	9
COLLATERAL DESCRIPTION	10
CREDIT ANALYSIS	12
BENCHMARKING ANALYSIS	15
PARAMETER SENSITIVITIES	18
MONITORING	18
REPRESENTATIONS AND WARRANTIES	18
MOODY'S RELATED RESEARCH	19
APPENDIX 1: ORIGINATOR'S	
UNDERWRITING AND COLLECTION	
PRACTICES	20

#### **Analyst Contacts**

Luis Mozos Vice President - Senior Analyst +34.91.768.8228 luis.mozos@moodys.com

Monica Curti Vice President - Senior Analyst +39.02.91481.106 monica.curti@moodys.com

 $\ \ \, \text{``contacts continued on the last page}$ 

MOODY'S CLIENT SERVICES:

London: +44.20.7772.5454 clientservices.emea@moodys.com Monitoring: monitor.abs@moodys.com

ADDITIONAL CONTACTS: Website: www.moodys.com

#### **Definitive Ratings**

Series	Rating	Amount (Million)	% of Notes	Legal Final Maturity	Coupon	Subordi- nation	Reserve Fund	Total Credit Enhancement*
A	A3 (sf)	1,360.0	80%	July-36	3mEur + 1.00%	20%	20%	40%
В	Ba1 (sf)	340.0	20%	July -36	3mEur + 1.10%	0%	20%	20%
С	Ca (sf)	340.0	20%	July -36	3mEur + 0.50% +Extra part	0%	0%	0%
Total		2,040.0	100%					

The ratings address the expected loss posed to investors by the legal final maturity. In Moody's opinion the structure allows for timely payment of interest and ultimate payment of principal at par on or before the rated final legal maturity date. Moody's ratings address only the credit risks associated with the transaction. Other non-credit risks have not been addressed, but may have a significant effect on yield to investors.

\* No benefit attributed to excess spread.

V-score for the sector:	Medium/High
V-score for the subject transaction:	Medium/High

The subject transaction is a cash securitisation of small- and medium-sized enterprise (SME) and self-employed individual loans extended to obligors (borrowers) located in Spain, and is a pseudo-static structure (i.e. daily acquisition of new draw-downs of the securitised credit lines until their maturity date). The portfolio consists of credit lines and standard loans, some secured by real estate and some unsecured, used mainly to fund general working capital and long-term business expansion.

### Asset Summary (audited pool-cut 23 Oct 2013)

Sellers/Originators:	Banco Santander, S.A. (Santander) (Baa2/P-2; Negative Outlook)		
Servicer(s):	Santander		
Receivables:	Standard loans and credit lines mainly granted to Spanish SMEs		
Methodologies Used:	» Moody's Approach to Rating EMEA SME Balance Sheet Securitisation, May 2013 (SF294868)		
Model Used:	ABSROM and CDOROM		
Total Amount:	€1.809 billion (definitive pool: €1.700 billion)		
Length of Revolving Period:	Pseudo-static: Daily acquisition of new draw-downs of the securitised credit lines until their maturity date.		
Number of Loans/Credit Lines:	25,958		
Number of Borrowers:	24,568		
Effective Number:	593		
WA Remaining Term:	2.3 yrs		

# Asset Summary (Continued)

WA Seasoning:	2.8 years
WAL Years:	1.5 years (assuming 0% CPR)
Avg. Interest Rate:	5.2%
WA Current loan to value (LTV) (First Lien):	81.3% (100% of mortgage secured sub-pool is first lien but represents less than 3% of the total pool)
Delinquency Status:	No assets in arrears at closing.

# Liabilities, Credit Enhancement and Liquidity

Excess Spread Range:	None guaranteed as transaction is unhedged	
Credit Enhancement/Reserves:	20% reserve fund	
	Subordination of the notes	
	Pool spread	
Form of Liquidity:	Cash reserve and principal to pay interest	
Number of Interest Payments Covered by Liquidity:	No liquidity line for interest payments. However, at closing, the cash reserve covers more than three years of interest and senior fees, even considering three-month EURIBOR of 4% and 0.5% of stressed senior fees	
% of Reserve Fund Dedicated to Liquidity:	None. The cash reserve does not have a liquidity ledger	
Interest Payments:	Quarterly in arrears on each payment date	
Principal Payments:	Pass-through on each payment date	
Payment Dates:	15 January, 15 April, 15 July and 15 October	
Hedging Arrangements:	None	

# Counterparties

Issuer:	FONDO DE TITULIZACIÓN DE ACTIVOS PYMES SANTANDER 7
Sellers/Originators:	Santander
Servicer:	Santander
Back-up Servicer:	None
Back-up Servicer Facilitator:	Santander de Titulización plays this role as part of its functions as management company
Cash Manager:	Santander de Titulización S.G.F.T; S.A
Back-up Cash Manager:	None
Interest Rate Swap Counterparty:	Not applicable
F/X Swap Counterparty:	Not applicable
Basis Counterparty:	Not applicable
Issuer Account Bank:	Santander
Collection Account Bank:	Santander
Paying Agent:	Santander
Note Trustee (Management Company):	Santander de Titulización S.G.F.T; S.A (Not Rated)
Issuer Administrator:	Santander de Titulización S.G.F.T; S.A (Not Rated)
Arranger:	Santander
Lead Managers:	Santander
	Santander de Titulización S.G.F.T; S.A (Not Rated)
Other Parties:	N/A

Ba3 (2)

Ca (0)

Ca (0)

Ca (0)

## Moody's View

Outlook for the Sector:	Negative			
Unique Feature:	Automatic repurchase of add	tional draw-down amounts		
Degree of Linkage to Originator:	Strong. Santander will act as	servicer, liquidity line provide	er, issuer account bank and paying ag	gent.
Originator's Securitisation History:				
Number of Precedent Transactions in Sector:	Fourteen precedent SME tran	sactions originated by Santa	nder	
% of Book Securitised:	NA			
Behaviour of Precedent Transactions:	The performance of previous	SME deals originated by Sant	tander is worse than the market aver	rage.
Key Differences between Subject and Precedent Transactions:	NA			
Portfolio Relative Performance:				
Default Rate Assumed/Ranking:	9.1%. Comparison on Default	Rate can be found in the "Be	enchmarking Analysis" section.	
Coefficient of Variation Assumed on Default Rate/Ranking:	70%. Comparison on CoV ca	n be found in "Benchmarking	g Analysis" section.	
Recovery Rate Assumed/Ranking:	35%. Comparison on Recover	y Rate can be found in "Bend	chmarking Analysis" section.	
Potential Rating Sensitivity:				
Chart Interpretation:		of 35% was changed to 25%	pability of 9.1% used in determining 6, the model-indicated rating for Ser spectively.	
Factors Which Could Lead to a Downgrade:		al estate market (beyond the	ors may have a significant impact on e recovery lag and stress that was m	
ABLE 1			Pagayany Pata	
			Recovery Rate	
	ortfolio WA Probability of			
	Default (PD) Assumption <sup>3</sup>	35%	30%	25%
	9.10%	A3*	Baa1 (1)	Baa1 (1)
Series A	10.46%	Baa1 (1)	Baa1 (1)	Baa1 (1)
	11.83%	Baa2 (2)	Baa1 (2)	Baa2 (2)
	9.10%	Ba1*	Ba1 (0)	Ba1 (0)
Series B	10.46%	Ba2 (1)	Ba2 (1)	Ba2 (1)

Ba3 (2)

Ca\*

Ca (0)

Ca (0)

Ba3 (2)

Ca (0)

Ca (0)

Ca (0)

11.83%

9.10%

10.46%

11.83%

Series C

<sup>1.</sup> Results are model-indicated ratings, which are one of the many inputs considered by Moody's rating committees, which take quantitative and qualitative factors into account in determining actual ratings. The analysis assumes that the deal has not aged. It is not Moody's intention to measure how the rating of the security might migrate over time, but rather, to measure how the initial rating of the security might have differed if key rating input parameters were varied.

<sup>2.</sup> Results under base-case assumptions indicated by '\*'. Change in model-indicated rating (number of notches) is noted in parentheses.

<sup>3.</sup> Moody's estimates a cumulative mean probability of default (PD) for the portfolio and the corresponding proxy rating applying its SME methodology, please refer to 'Refining the ABS SME Approach: Moody's Probability of Default Assumptions in the Rating Analysis of Granular Small and Mid-sized Enterprise Portfolios in EMEA' published in March 2009.

# Composite V Score

Breakdown of the V Scores Assigned to		Sector	Transaction	Remarks	
Cor	nposite S	Score: Low (L), Medium (M) or High (H)	M/H	M/H	
1	Secto Varia	r Historical Data Adequacy and Performance bility	M/H	M/H	
	1.1	Quality of Historical Data for the Sector	M/H	M/H	» Same as sector score
	1.2	Sector's Historical Performance Variability	M/H	M/H	» Same as sector score
	1.3	Sector's Historical Downgrade Rate	M/H	M/H	» Same as sector score
2		r/Sponsor/Originator Historical Data uacy, Performance Variability and Quality of osure	M/H	M/H	
	2.1	Quality of Historical Data for the Issuer/Sponsor/ Originator	M/H	M/H	<ul> <li>Same as sector score</li> <li>Internal ratings with the corresponding probability of default (PD) and loss given default (LGD) information has also been provided on a line-by-line basis.</li> <li>Detailed cumulative historical information on defaults and recoveries has been made available</li> </ul>
	2.2	Issuer/Sponsor/Originator's Historical Performance Variability	M/H	M/H	» Same as sector score
	2.3	Disclosure of Securitisation Collateral Pool Characteristics	L/M	L/M	<ul> <li>Detailed loan-by-loan data has been provided for the analysis of the transaction.</li> <li>Information on Santander's internal rating system has been provided line by line.</li> </ul>
	2.4	Disclosure of Securitisation Performance	М	М	» Same as sector score » In common with most deals in this mature market, Moody's had not received a specific template for the monitoring report. Moody's expects that the management company (Santander d Titulización) will continue providing at least the same amount and quality of data as per previous deals, in addition to specific data related to the credit lines evolution and the associated daily purchase mechanism.
3	Comp	olexity and Market Value Sensitivity	М	M/H	
	3.1	Transaction Complexity	М	M/H	» The automatic purchase mechanism of additional draw-downs of the lines of credit increase significantly the level of complexity of this transaction.
	3.2	Analytic Complexity	М	M/H	» No hedging mechanism
	3.3	Market Value Sensitivity	М	М	» Same as sector score
4	Gove	rnance	L/M	L/M	
	4.1	Experience of, Arrangements Among and Oversight of Transaction Parties	L/M	L/M	» Same as sector score
	4.2	Back-up Servicer Arrangement	L	L	» Same as sector score: no agreement in place due to the current rating of Santander as of closing.
	4.3	Alignment of Interests	L/M	L/M	» Same as sector score
	4.4	Legal, Regulatory, or Other Uncertainty	L/M	L/M	» Same as sector score

ASSET-BACKED SECURITIES

#### **Strengths and Concerns**

#### Strengths:

- » Granular portfolio: The audited portfolio's effective number of obligors is 593.
- » Short Weighted Average Life: The pool has a short weighted-average life (approximately 1.5 years) for SME deals. This implies a lower degree of uncertainty regarding Moody's quantitative assumptions.
- » Diversified Pool: The debtors are located throughout Spain, with no single-region exposure exceeding 25%. The largest regions are Comunidad de Madrid and Catalonia, with a weight of 19.9% and 22.3%, respectively.
- » **Portfolio Arrears:** At closing loans in arrears were excluded from the definitive portfolio.

#### **Concerns and Mitigants:**

Moody's rating committees particularly focused on the following factors, listed in order of those most likely to affect the ratings:

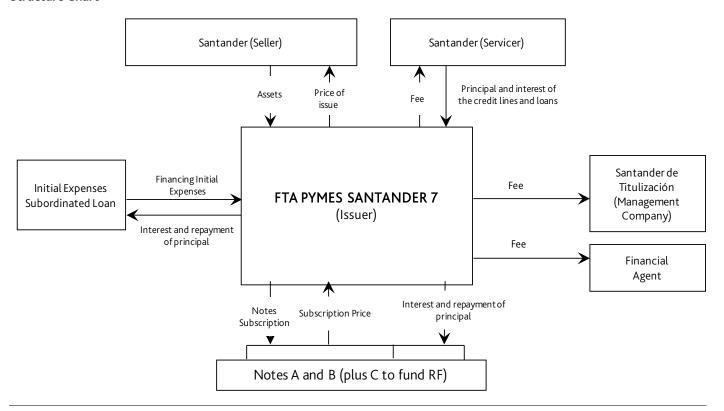
- » High degree of linkage to originator: Besides acting as servicer, Santander holds the accounts receiving the pool collections and holding the reserve fund (commingling risk). It is also the liquidity line provider. Different triggers have been put in place in the deal to protect it against the different risks derived from this strong linkage. This feature has been taken into account in our analysis as more fully explained in "Treatment of Concerns".
- Exposure to real estate: Around 14% of the portfolio is exposed to the Construction and Building sector (according to Moody's industry classification). This feature has been taken into account in Moody's quantitative analysis as more fully explained in the "Treatment of Concerns" section.
- » Complex Structure: The daily acquisition of new draw-downs of the securitised credit lines (until their maturity date) increase the structural complexity of the transaction. This feature has been taken into account in Moody's analysis – as more fully explained in "Treatment of Concerns".
- » Interest rate risk: 82.24% of the pool balance consist of floating rate loans and 17.76% fixed rate loans, whereas the notes are floating liabilities. Therefore, the structure is exposed to interest rate and basis risk as the transaction is not protected by an interest rate swap. This feature has been taken into account in our analysis as described in the section "Structure, Legal Aspects and Associated Risks".
- » Bullet credits: Around 46% of the portfolio is bullet (only 0.33% corresponds to standard loans). This risk was treated in Moody's quantitative analysis – as further explained in "Treatment of Concerns".
- » **Deferral of interest:** The deferral of interest payments on series B is beneficial to the repayment of series A, but increases the expected loss on series B. The size of the reserve fund and the subordination address this potential deterioration on the expected loss.
- Sovereign risk: On 26 June 2012 we lowered to A3 the Spanish country ceiling, which signifies the maximum rating that we will assign to a domestic issuer, including structured finance transactions backed by Spanish receivables.

We have taken this into account in our quantitative analysis, as further explained under "Treatment of Concerns."

#### Structure, Legal Aspects and Associated Risks

EXHIBIT 1

#### **Structure Chart**



**Allocation of Payments/Waterfall:** On each quarterly payment date, the *Fondo's* available funds (i.e. amounts received from the portfolio, the reserve fund and interest earned on the transaction's accounts) will be applied in the following simplified order of priority:

- 1. Senior expenses
- 2. Interest on Series A and liquidity line (pro-rata)
- 3. Interest on Series B (if not deferred)
- 4. Principal repayment on Series A and B (sequential)
- 5. Interest on Series B (if deferred)
- 6. Reserve fund replenishment
- 7. Interest on Series C
- 8. Principal repayment on Series C
- 9. Junior costs

Allocation of Payments/PDL mechanism: A principal deficiency ledger (PDL) is defined as the negative difference between the principal available funds and a target principal amount. A target principal amount is the difference between the notes' outstanding principal (taking into account any amount withdrawn from the liquidity line for principal payments) and the performing assets. A non-performing asset is defined as (i) an asset with any amount due but unpaid for more than 12 months of the loans and six months for the credit lines, (ii) assets classified as such by the originator, or (iii) assets that have been written off according to management's discretion.

The "artificial write-off" speeds up the amortisation of non-performing loans (NPLs); thus, the amount of notes collateralised by NPLs is minimised, and, consequently, the negative carry. However, the most significant benefit for the transaction is that the amount of excess spread trapped in the structure is larger (the excess spread between the "artificial write-off" time and the "natural write-off" time would otherwise be lost). Therefore, the transaction makes better use of the excess spread, allowing for lower levels of other credit enhancement figures.

#### **Performance Triggers:**

Trigger	Conditions	Consequence
Interest deferral	The cumulative (since closing) amount of written-off loans level exceeds 5%	Interest payments on series B will be brought to a more junior position (until the series senior to it is fully redeemed) and will be paid after the principal repayment.
Termination of Reserve Fund Amortisation	The arrears level exceeds 1.0%; or The reserve fund not funded at its required level on the previous payment date; or less than two years have elapsed since closing.	The target amount of the reserve fund will not be reduced on any payment date on which these occur.

**Reserve Fund:** The reserve fund has been funded up front, with the proceeds from the issuance of Series C, for an amount equal to 20% of the notes. It provides both credit and liquidity protection to the notes.

After the first two years of the transaction, the reserve fund may amortise over the life of the transaction so that it amounts to the lower of the following:

» 20% of the initial balance of Series A and B notes

#### The higher of:

- » 40% of the outstanding balance of Series A and B notes
- » 10% of the initial balance of Series A and B notes

The reserve fund will be used to cover potential shortfalls on interest or principal on an ongoing basis.

#### **Assets:**

#### Asset transfer:

**True Sale:** According to the legal opinion received, the sale of credit rights has been carried out in compliance with Spanish securitisation law.

**Bankruptcy Remoteness**: Under Spanish securitisation law, a Spanish SPV (*Fondo de Titulización/Fondo de Titulización Hipotecaria* or FTA/FTH) is not subject to the Spanish Insolvency Act. Only the management company, acting in the best interest of the noteholders, can decide to liquidate the *Fondo*.

Claw-back risk upon default of the originator: Claw-back risk is limited to those activities performed during a period of two years prior to the declaration of the bankruptcy estate, even in the absence of fraud. However, the activities performed under the regular business of the originator may not be cancelled under any circumstances, as the transfer of credit rights forms part of the normal activity of Santander.

Daily purchase of additional line of credit (LoC) drawdowns: The *Fondo* will purchase the additional drawdowns under the credit lines on a daily basis until their maturity, using the cash generated from principal repayment and prepayments (swept to the fund accounts every 48 hours) from the loans and the other credit lines. According to Santander, the average utilization level in the credit lines subpool will normally be around 70-80%. If there is not enough

cash in the treasury account, the fund will make use of a liquidity line (characteristics described below).

Every month, Santander will generate a public document with the list of additional draw-downs purchased by the *Fondo* and send it to the Spanish Securities and Exchange Commission (CNMV).

Liquidity Line: The liquidity line, provided by Santander, is linked to the treasury account (i.e. a negative balance in this account means the line has been drawn by that amount). A commission will only be charged for the drawn amounts. The size of the liquidity line will be equal to approx. 20% of the outstanding balance of Series A (such that the notes are eligible as collateral for repo deals with the ECB). However, this amount does not cover the worst case scenario (i.e. all the lines are drawn to 105% of their limits) so, in case a higher amount was needed, a new limit will be automatically established equal to the difference between 105% of the maximum balance of the credit lines if fully drawn and its total current balance as of that date. Under these circumstances, the deal will be liquidated in the next payment date.

Meanwhile a daily repurchase mechanism is in place, any amount drawn from the liquidity line will be reimbursed on a daily basis, if possible, as new cash from principal payments are deposited in the treasury account.

A trigger is in place to protect the liquidity line from a possible downgrade of the short-term rating of the treasury account/liquidity line provider. If Santander's long-term or short-term rating falls below Baa3 or P-3 respectively, it will have to deposit an amount sufficient to cover the worst case scenario with an entity rated at least Baa3 or P-3

Interest Rate Mismatch: 17.76% of the portfolio corresponds to fixed-rate assets and 82.24% to floating-rate loans (mainly linked to 12-month, 6-month and 3-month EURIBOR), whereas the notes will be floating liabilities (three-month EURIBOR). As a result, the *Fondo* will be subject to base rate mismatch risk on the floating portion of the portfolio (i.e. the risk that the reference rate used to compute the interest amount payable on the notes will differ from the interest rate payable on the underlying assets) and fixed-floating risk (i.e. the risk that the reference rate of the notes will differ from the interest rates payable on this portion of the portfolio).

Our analysis takes into account the potential interest rate exposure and is based on the observed historical volatility between the interest rate payable on the notes and the respective interest rates payable by the assets. The resulting adjustment to the gross margin on the loans would currently be in the range of 50bps.

The fixed-floating risk is quantified by making stressed assumptions on the evolution of the 3-month EURIBOR over a period equivalent to the weighted-average remaining term of the fixed-rate sub-pool.

**Servicer:** Baa2 entity and management company acting as BUS facilitator. Not BUS trigger in place but enough liquidity (20% RF) is available to comply with Moody's framework to achieve an A3 rating.

Cash Commingling: Santander collects all of the payments from the loans in its portfolio under a direct debit scheme into its account and transfers them every two days to an account in the name of the SPV. In the event of insolvency of Santander, until notification is delivered to the relevant debtors to redirect their payments, any payments made by the underlying debtors will continue to be collected by Santander and may be commingled with other funds belonging to Santander.

**Mitigant**: The following mechanisms have been put in place to mitigate this risk:

- » Triggers are in place to protect the treasury account from a possible downgrade of the Guaranteed Investment Contract (GIC) provider's ratings. If Santander's longterm or short-term rating falls below Baa3 or P-3 respectively, it will have to find a suitably rated guarantor or substitute.
- » Santander may notify the debtors of the transfer of the loans. The management company also has the ability to carry out the notification.

**Set-off:** 100% of obligors have accounts with the seller.

**Mitigant:** Set-off risk is very limited because only unpaid instalments prior to the declaration of insolvency might be offset against the deposits hold by the debtors (considered as fully due and payable prior to the insolvency).

# Originator Profile, Servicer Profile and Operating Risks

Date of Operations Review: Full review Q4 2011; Partial (update) review Q4 2013	Date of Operations Review:		
---	----------------------------	--	--

#### Originator Background: Santander

Rating:	Baa2/P-2
Financial Institution Group Outlook for	Negative
Sector:	
Ownership Structure:	N/A
Asset Size:	N/A
% of Total Book Securitised:	N/A
Transaction as % of Total Book:	N/A
% of Transaction Retained:	100%

#### Servicer & Back-Up Servicer Background: Santander

Rating:	Baa2/P-2
Total Number of Receivables Serviced:	Not made available
Number of Staff:	Not made available
Servicer Assessment:	
Strength of Back-up Servicer Arrangement:	N/A
Back-up Servicer and Its Rating:	N/A
Ownership Structure:	N/A
Regulated by:	N/A
Total Number of Receivables Serviced:	N/A
Number of Staff:	N/A

#### **Originator Related Triggers**

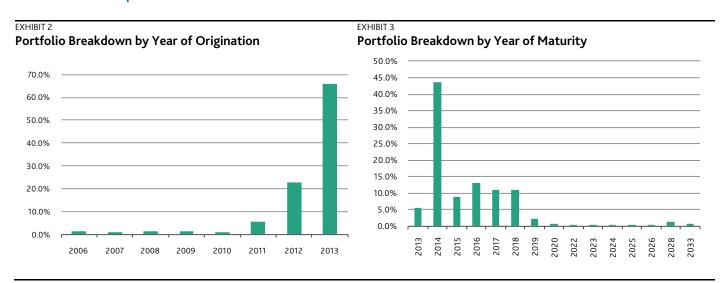
Key Servicer Termination Events:	Insolvency; intervention by the Bank of Spain; breach of service obligation resulting in being substituted as servicer; or at the request of the management company (acting in the best interest of the noteholders)
Downgrade of Original Servicer's Rating to Certain Level	N/A
Appointment of Back-up Servicer Upon:	N/A
Key Cash Manager Termination Events:	Insolvency
Notification of Obligors of True Sale	Insolvency; intervention by the Bank of Spain; breach of service obligation resulting in being substituted as servicer; or at the request of the management company (acting in the best interest of the noteholders).
Conversion to Daily Sweep	Sweeping at least every 48 hours since closing
Notification of Redirection of Payments to SPV's Account	Insolvency; intervention by the Bank of Spain; breach of service obligation resulting in being substituted as servicer; or at the request of the management company (acting in the best interest of the noteholders).
Accumulation of Set Off Reserve	N/A

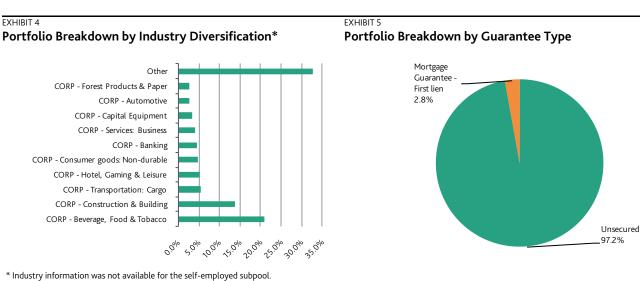
Receivable Administration:	
Method of Payment:	100% by direct debit
% of Obligors with Account at	100%
Originator:	

#### Cash Manager: Santander de Titulización S.G.F.T; S.A

Rating:	Not Rated.
Rating: Main Responsibilities:	<ul> <li>Keeping the fund's accounts separate from that of the management company.</li> <li>Complying with its formal, documentary and reporting duties to the Spanish Securities Market Commission (Comisión Nacional del Marcado de Valores or CNMV), the rating agencies and any other supervisory body.</li> <li>Appointing and, if necessary, replacing and dismissing the auditor responsible for reviewing and audit the Fondo's annual accounts.</li> <li>Complying with the calculation duties provided for, and taking the actions stipulated in the Deed of Constitution and in the Prospectus.</li> <li>Checking that the amounts actually paid to the Fondo's matches the amounts that must be received by the Fondo, on the terms of issue of the pass-through certificates and on the terms of the relevant credits.</li> <li>Calculating and determining on each determination date the principal to be amortised and repaid on each bond series on the relevant payment date.</li> <li>Verifying that the amounts credited to the treasury account return the yield set in the agreement.</li> <li>Instructing the transfer of funds between the various borrowing and lending accounts, and issuing all relevant payment instructions, including those allocated to servicing the bonds.</li> <li>Calculating the available funds, the available funds for the notes amortisation, the liquidation available funds and the payment or withholding obligations to be complied with, and applying the same in the priority of payments or, as the case</li> </ul>
	<ul> <li>may be, in the liquidation priority of payments.</li> <li>The management company may extend or amend the agreements entered into on behalf of the <i>Fondo</i>, and substitute, as necessary, each of the <i>Fondo</i>'s service providers on the terms provided for in each agreement.</li> </ul>
Calculation Timeline:	Determination Date: Five days before the payment date.
Back-up Cash Manager and Its Rating:	N/A
Main Responsibilities of Back-up Cash Manager:	N/A

#### **Collateral Description**





**Audits:** Performed by Deloitte, S.L. in compliance with the Spanish regulatory framework.

**Product Description:** The audited portfolio consists of standard loans and credit lines extended to Spanish companies and self-employed individuals. Some loans are secured by real estate (2.84%) but most are unsecured (51.74%). and most were granted to fund general working capital and/or long-term business expansion. The remaining 45.42% corresponds to unsecured credit lines.

The portfolio breakdown by company size is: 37.12 % micro-enterprises (turnover less than €2 million), 51.70% SMEs (turnover between €2 million and €50 million), and 11.18% self-employed individuals. The loans and credit lines were originated mainly between 2011 and 2013, with a weighted-average seasoning of 2.88 years and a weighted-average remaining term of 2.3 years. The longest loan matures in May 2033. Geographically, the pool is concentrated in Madrid (19.9%)and Catalonia (22.3%). Loans are either subject to French amortisation (54.24% of the total portfolio) or bullet amortisation (0.33% of the total portfolio). Lines are bullet by product nature.

Around 5.% of the portfolio corresponds to loans currently in an initial principal grace period expected on average to end in 6 months.

In terms of debtor concentration, the pool includes exposures up to 0.84% of the issuance amount. Around 13.8% of the portfolio is concentrated in the "Construction and Building" sector according to Moody's industry classification. The Real Estate Developer sector represents less than 0.5% of the total pool.

#### **Eligibility Criteria:**

The key eligibility criteria are as follows:

- » All loans granted to SMEs according to definition in 2003/361/CE and self-employed individuals
- The pool will not include lease contracts or syndicated loans
- » The mortgaged real estate properties have been built and they are located in Spain
- » All the loans are euro-denominated and pay by direct debit
- » No loan is a renegotiation of a loan previously in arrears
- » No loans more than 30 days in arrears included at closing.

**Credit lines:** A credit limit is set for each line; the client can make use of this credit line during a certain period (usually between 12-24 months). The main characteristics of the credit lines sub-pool are:

- » As of the audit date, the simple average utilization rate of the credit lines was 64%.
- » The evolution of the average drawn percentage in the pool can change significantly over time.
- » None of the lines in the pool can be renewed automatically (i.e. criteria applied is as tight as for firsttime origination). Nonetheless, once a line has matured, it will be removed from the pool even if renewed.
- » For one sixth of this sub-pool, the borrower is active in the Construction & Building sector.
- » All lines are unsecured.

Looking in detail at the credit lines product, some interesting characteristic to highlight are:

- » Santander can request additional real guarantees from the debtor if its credit quality deteriorates over time: to be provided in less than 30 days.
- » If the average drawn amount, over a three-month period, is lower than 50% of the credit limit established, the limit could be reduced to comply with this rule.
- » The debtor can request cancellation of the credit line.
- » In case of any termination event, the limit would be reduced automatically to the drawn amount at that moment in time. Additionally, Santander could request an early amortisation on the contract.
- » The credit limit could be exceeded if approved at branch level (procedure known as "*Excedidos*"). Typically, the limit is not exceeded by more than 5%, and the interest to be paid on the "extra" amounts is quite high compared to the standard interest. Santander will re-purchase any credit line that exceeds 5% of the limit (unless it is more than 90 days in arrears).
- » The standard process to pay interest periodically on the credit lines is to automatically drawn from the line itself. If the credit limit is exceeded due to this capitalisation, it is considered in arrears, but the interest will continue to be paid using the same mechanism until approximately day 150.

#### **Additional Information on Borrowers:**

Top Debtor Concentration:	0.84%	
Top 5 Debtors:	3.86%	
Top 10 Debtors:	7.12%	
Top 20 Debtors:	12.61%	
Industry Concentration:	CORP - Beverage, Food & Tobacco	20.8%
	CORP - Construction & Building	13.8%
	CORP - Transportation: Cargo	5.5%
	CORP - Hotel, Gaming & Leisure	5.3%
Geographic Diversity:	Madrid (19.9%), Catalonia (22.3%) a Andalusia (11.26%)	nd

#### Additional Information on Portfolio:

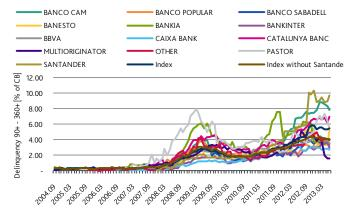
Number of Contracts:	25,958
Type of Contracts:	Standard loans and credit lines
Contract Amortisation Style:	54.24% French; remainder bullet
% Large Corporates (annual turnover more than €50 million):	0%
% Bullet Loans:	0.33% (not including credit lines)
% Real Estate Developers:	Below 0.5%
Avg. Interest Rate:	5.74%
LTV (first-lien):	81.3%
Guarantees:	Mortgage - First lien 2.84%; Unsecured 97.16%

#### **Credit Analysis**

**Precedent Transactions' Performance:** Santander is one of the most active originators in the securitisation of SME loans in Spain. The performance of the originator's precedent transactions shows a worse performance than average in the market (details in exhibits 6 and 7).

#### EXHIBI16

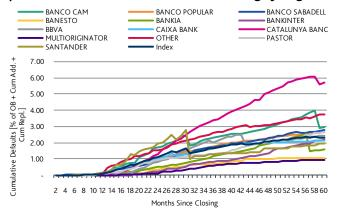
# Spanish SME 90-360 Days Delinquency – trend by originator



Source: Moody's Investors Service, Moody's Performance Data Service, periodic investor/servicer reports

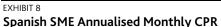
EXHIBIT 7

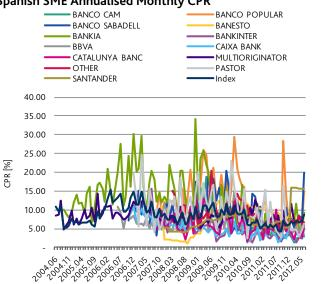
Spanish SME Cumulative Defaults – seasoning by originator



Source: Moody's Investors Service, Moody's Performance Data Service, periodic investor/servicer reports

**Default Definition:** In this transaction, a defaulted asset is defined as (i) an asset with any amount due but unpaid for more than 12 months of the loans and six months for the credit lines, (ii) assets classified as such by the originator or (iii) assets that have been written off according to management's discretion.





Source: Moody's Investors Service, Moody's Performance Data Service (periodic investor/servicer reports)

**Data Quantity and Content:** Moody's has received quarterly origination data in order to perform a vintage analysis. Additionally, Moody's has received line-by-line information on default probabilities according to Santander's internal ratings/scorings.

In addition, Moody's disposes of significant information about historical performance of previous Santander SME deals, as shown in exhibits 6 to 8.

In Moody's view, the quantity of data received is in line with those transactions which have achieved investment grade ratings in this sector.

**Assumptions:** Note that other values within a range of the notional amount listed below may result in achieving the same ratings.

**Assumptions** 

CPR:	10%
Distribution:	Inverse Normal
Default rate:	9.1%
Standard deviation/mean:	70%
Timing of default:	Flat over 1.5 years
Recoveries:	Mean 35% (stochastic recoveries)
Recovery lag:	50% (in second year after default) and 50% (in third year)
Amortisation profile:	Actual pool amortisation
Fees:	0.50%
Fees floor:	€25,000
EURIBOR (three-month):	4%

**Derivation of default rate assumption:** Moody's analysed the performance monitoring data on previous deals as well as other sources of information (like macroeconomic data) to determine the default assumption.

Moody's has complemented the historical data analysis with a top-down approach, as detailed below.

Moody's split the portfolio into three sub-pools based on the economic sector in which the debtor was active: (i) Real Estate Developer, (ii) Construction and Building, and (iii) all other industries. Moody's rating proxies assumed are shown in the table below.

Borrower's main sector of activity	Rating Proxy
Construction & Building	B2/B3
Real Estate Developer	Caa1/Caa2
Other industries	Ba3/B1

The above-mentioned assumptions include some adjustments that take into account the current macroeconomic environment (generally in the range of one to two notches) as well as the originator's underwriting ability. Moody's has taken into consideration the current performance of Santander's SME deals in its assumptions.

Moody's further adjusted the assumptions to account for the size of the companies (one notch down for micro/small

enterprises and self-employed individuals). We also adjusted the PD assumptions according to the product type (one notch benefit was given to the credit lines sub-pool due to better expected performance compared to traditional loans sub-pool) and characteristics. For assets with a current or potential principal grace period or potential payment holiday, an additional 10% PD stress was applied. In addition to the adjustments described above, the PD assumption for the credit lines sub-pool was also stressed (additional 25% stress) to account for (i) a potential deterioration of its credit quality given its dynamic nature and (ii) the risk associated to the liquidity line being senior to the series A notes during the period in which additional draws will be purchased daily.

**Timing of defaults:** Moody's tested several 'timing of default curves' to assess the robustness of the ratings. In the base-case scenario, the 'timing of defaults curve' assumed is flat over 1.5 years (with a 12-month lag).

**Derivation of Recovery Rate Assumption:** Assumptions for recoveries were made on the basis of (i) historical recovery information provided specifically for this deal and data available from previous deals of Santander; (ii) statistical information on the Spanish SME market; (iii) feedback from Moody's corporate team; and (iv) other quantitative and pool-derived aspects.

**Modelling Approach:** Given the number of assets and the size of the exposures in the portfolio (see section entitled "Collateral Description"), Moody's derived the default distribution curve by using the inverse normal density law. To determine such distribution, two main input parameters needed to be assessed: (i) the mean default probability of the portfolio, and (ii) the standard deviation of the default distribution (estimated using CDOROM).

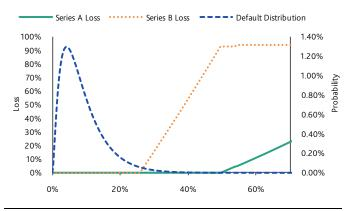
Moody's tested the credit enhancement levels by using its ABSROM cash flow model, which has been adjusted to take into account a number of structural features.

Moody's considered how the cash flow generated by the collateral was allocated to the parties within the transaction, and the extent to which various structural feature of the transaction might provide additional protection to investors, or act as a source of risk. In addition, Moody's analysed the strength of triggers to reduce the exposure of the portfolio to originator or servicer bankruptcy.

To determine the rating assigned to each series of notes, Moody's used an expected loss methodology that reflected the probability of default for each series of notes. With this purpose, and in order to allocate losses to the notes in accordance with their priority of payments and relatively size, Moody's built a cash flow model that reproduces many deal-specific characteristics (the main input parameter of the model is described in the table above). By weighting each

default scenario's severity result on the notes with its probability of occurrence, Moody's calculated the expected loss average for each series of the notes as well as the expected average life. Moody's then compared the quantitative values to the Moody's idealised expected loss table to determine the ratings assigned to each series of the notes.

# EXHIBIT 9 Defaults Distribution and Loss Sensitivity



The green line in exhibit 9 represents each default scenario on the default distribution curve for the loss suffered by the notes (in our modeling). For default scenarios up to 49.6%, the line is flat at zero, hence the series A notes are not suffering any loss. The first default scenario under which the notes suffer a loss is 49.6%. The steepness of the curve then indicates the speed of the increase of losses suffered by the notes.

The rating of the notes has therefore been based on an analysis of:

- » The characteristics of the securitised pool
- » The macroeconomic environment
- » Sector-wide and originator specific performance data
- » Protection provided by credit enhancement and liquidity support against defaults and arrears in the pool
- » The legal and structural integrity of the issue

#### **Treatment of Concerns:**

High degree of linkage to originator (Commingling risk): The deal is exposed to commingling risk.

Considering the deal characteristics and the mitigants in place, we have assessed the probability and impact of a default of Santander on the ability of the Issuer to meet its obligations under the transaction, including the impact of the loss of any cash held with Santander should it default and any loss that may be incurred after that time due to any delay in redirecting payments to a new account or taking any other appropriate action.

- Exposure to real estate: Approximately 13.8% of the portfolio is exposed to the Construction and Building sector (according to Moody's industry classification). Moody's assumed a higher default probability for obligors operating in this industry (rating proxy equal to B2/B3; Caa1/Caa2 for Real Estate Developers) than for the rest of obligors (rating proxy equal to Ba3/B1).
- » Complex Structure: The daily acquisition of new draw-downs of the securitised credit lines (until their maturity date) increase the structural complexity of the transaction. Moody's tested several scenarios related to (i) the potential credit risk increase of the credit lines sub-pool and (2) the adequate size of the liquidity line.
- Bullet credits: around 45.7% of the portfolio is bullet (only 0.33% corresponds to standard loans). Moody's increased the PD for this sub-pool, taking into consideration an additional one-year exposure to default at the time of refinancing.

Sovereign risk: On 26 June 2012 we lowered to A3 the Spanish country ceiling, which signifies the maximum rating that Moody's will assign to a domestic issuer, including structured finance transactions backed by Spanish receivables. The lowering of the ceiling was prompted by the increased risk of severe financial and economic dislocation implied by the weakening of the Spanish government's creditworthiness, as reflected by our downgrade of Spain's government bond ratings to Baa3 from A3 on 13 June 2012. On 4 December 2013, after the deal closed, we changed the outlook on Spain's Baa3 government bond rating to stable from negative

Spain's revised country ceiling captures our assessment of 'country' risks that need to be factored into the rating of all locally domiciled obligors (i.e. risks that arise from immutable political, institutional, financial and economic factors within the country). They include the risk of systemic economic disruption, the crystallisation of severe financial stability risks and factors implying regulatory and legal uncertainty such as the possibility of currency redenomination. The assessment of country risk takes into account a number of the same factors that we consider when determining a sovereign's credit strength.

Hence the highest achievable rating for most Spanish structured finance transactions is now A3(sf). This ceiling also applies to Spanish structured finance transactions issued by non-Spanish issuers, as these are backed entirely by Spanish assets with material exposure to the risks reflected in the country ceiling.

## **Benchmarking Analysis**

**Performance Relative to Sector:** In Moody's view, the historical performance of 90-360 day delinquencies is worse than the sector index (see Chart 6 above). Please note that the performance shown is affected by several factors, such as the age of the transaction, the pool-specific characteristics, and the presence of a revolving period.

## Spanish Benchmark Table:

Deal Nar	me	FTA PYMES Santander 7	FTA PYMES Santander 5	FTA PYMES Santander 4	FTA Santander Empresas 10	FTA Santander Empresas 9
Country		Spain	Spain	Spain	Spain	Spain
Closing D	Pate	28/11/2013	14/05/2013	16/11/2012	24/11/2011	07/04/2011
Currency Issuance	of Rated	Euro	Euro	Euro	Euro	Euro
	otes Volume g NR and Equity)	2,040,000,000	1,710,000,000	2,650,000,000	4,700,000,000	5,350,000,000
Originato	or 1	Santander	Santander	Santander	Santander	Santander
Long-terr	m Rating	Baa2	Baa2	Baa2	Aa3	Aa2
Short-ter	m Rating	P-2	P-2	P-2	P-1	P-1
Servicer 1	1	Santander	Santander	Santander	Santander	Santander
Long-terr	m Rating	Baa2	Baa2	Baa2	Aa3	Aa2
Short-ter	m Rating	P-2	P-2	P-2	P-1	P-1
Contract	: Information (as	% Total Pool)				
(Fully) an contracts	-	54.24%	61.6%	38.8%	40.0%	42.0%
Bullet / ba	alloon contracts	45.7%	38.4%	61.2%	60.0%	58.0%
Direct De	of payment - ebit m payment)	100%	100%	100%	100%	100%
Floating r	rate contracts %	82.24%	90.8%	84.25%	86.5%	71.40%
Fixed rate	e contracts %	17.76%	9.2%	15.75%	13.5%	28.60%
WA initia Pool)	l yield (Total	5.2%	4.6%	6.2%	5.0%	3.70%
WAL of Toyears)	otal Pool (in	1.5	2.3	2.0	1.6	2.2
WA seaso	oning (in years)	2.8	1.5	0.66	0.6	1.0
WA rema years)	ining term (in	2.3	3.8	2.9	2.4	2.9
Portfolio > 30 days	share in arrears s %	0.0%	0.0%	0.0%	0.0%	0.0%
No. of co	ntracts	25,958	21,558	27,297	25,153	27,784
Obligor I	Information (as %	Total Pool)				
No. of ob	oligors	24,568	20,227	24,326	21,738	23,784
Name	1st largest industry	Beverage, Food & Tobacco	Construction & Building	Beverage, Food & Tobacco	Construction & Building	Construction & Building
	2nd largest industry	Construction & Building	Beverage, Food & Tobacco	Construction & Building	Beverage, Food & Tobacco	Beverage, Food & Tobacco
	3rd largest industry	Transportation: Cargo	Hotel, Gaming & Leisure	Consumer goods: Non- durable	Banking	Hotel, Gaming & Leisure
Size %	1st largest industry	20.8%	25.4%	20.9%	30.52%	38.30%
	2nd largest industry	13.8%	16.1%	17.9%	13.53%	12.50%
	3rd largest industry	5.5%	5.3%	6.4%	6.19%	10.90%
group lev	•	593	965	1530	341	221
concentra		0.84%	1.00%	1.49%	2.13%	2.80%
Top 10 ob concentra	bligor (group) ation %	7.12%	5.4%	4.52%	12.33%	11.63%
Collatera	al Information (as	% Total Pool)				
level (WA	•	81.3%	84.2%	81.0%	84.6%	82%
mortgage		2.84%	10.4%	5.0%	4.7%	5.8%
Geograp		n (as % Total Pool)				
Name	1st largest region	Cataluña	Cataluña	Madrid	Madrid	Madrid
	2nd largest region	Madrid	Madrid	Cataluña	Cataluña	Cataluña

Deal Nan	ne	FTA PYMES Santander 7	FTA PYMES Santander 5	FTA PYMES Santander 4	FTA Santander Empresas 10	FTA Santander Empresas 9
Country		Spain	Spain	Spain	Spain	Spain
3rd larges	t region	Andalusia	Andalusia	Andalusia	Andalusia	Andalusia
Size %	1st largest region	22.3%	20.1%	20.65%	29.25%	29.30%
	2nd largest region	19.9%	19.6%	19.87%	19.97%	13.56%
	3rd largest region	11.26%	12.8%	13.10%	10.42%	11.86%
Asset Ass	umptions					
	ault / Net loss in this deal	12 months for loans/6months for credit lines	12 months for loans/6months for credit lines	12 months for loans/6months for credit lines	12 months for loans/6months for credit lines	12 months for loans/6months for credit lines
Type of de	efault / loss on	Inverse Normal	Inverse Normal	Inverse Normal	Montercarlo	Inverse Normal
	equivalent rating E subpool	Ba3/B1	B1/B2	Ba3/B1	Ba3/B1	Ba3/B1
Moody's e for RE sub	equivalent rating	B3/Caa1	Caa1/Caa2	B3/Caa1	B3/Caa1	B3/Caa1
Mean gros initial poo	ss default rate - l	9.1%	16.46%	9.88%	10.70%	14.10%
Stdev.		6.37%	6.6%	5.3%	4.8%	6.35%
CoV		70%	39.85%	53.7%	45.0%	45.0%
Stochastic modelled?	Recoveries	Yes	Yes	Yes	Yes	Yes
Mean reco	overy rate	35.0%	35.0%	35.0%	35.0%	37.0%
Stdev. rec any)	overy rate (if	20.0%	20.0%	20.0%	20.0%	20.0%
Correlatio default	n severity /	10.00%	10.00%	10.00%	10.00%	10.00%
Correlatio	n severity	10.00%	10.00%	10.00%	10.00%	10.00%
Prepayme	nt Rate(s)	10%	10%	8%	8%	8%
Fees	.,	0.50% outstanding balance / 25,000 floor	0.50% outstanding balance / 25,000 floor	0.50% outstanding balance / 25,000 floor	0.50% outstanding balance / 25,000 floor	0.50% outstanding balanc / 25,000 floor
Capital st	ructure (as % To	tal Pool)				
Size of	Aaa rated class				80%	79%
	Aa3 rated class					
	A3 rated class	80%	80%	85%		
	Baa3 rated class			15% (Baa2)		
	Ba3 rated class	20% (Ba1)				
	B1 rated class or below		20%		20%	21%
Equity		20%	20%	20%	20%	20%
Reserve fu	ınd	20%	20%	20%	20%	20%

#### **Parameter Sensitivities**

Parameter sensitivities provide a quantitative, model-indicated calculation of the number of notches that a Moody's-rated structured finance security may vary if certain input parameters used in the initial rating process differed. The analysis assumes that the deal has not aged. It is not Moody's intention to measure how the rating of the security might migrate over time, but rather, to measure how the initial rating of the security might differ as certain key parameters vary.

Parameter sensitivities for this transaction were calculated in the following manner: Moody's assumed nine scenarios derived from the combination of mean default rate: 9.1% (base case), 10.46% (base plus half notch) and 11.83% (base plus one notch) and recovery rate: 35% (base case), 30% (base minus 5%) and 25% (base minus 10%). The 9.1% - 35% scenario represents the base-case assumptions used in the initial rating process.

The charts below show the parameter sensitivities for this transaction with respect to all Moody's rated tranches\*.

TABLE 2				
		Recovery Rat	te	
	Portfolio WA PD			
	Assumption	35%	30%	25%
	9.10%	A3*	Baa1 (1)	Baa1 (1)
Series A	10.46%	Baa1 (1)	Baa1 (1)	Baa1 (1)
	11.83%	Baa2 (2)	Baa1 (2)	Baa2 (2)
	9.10%	Ba1*	Ba1 (0)	Ba1 (0)
Series B	10.46%	Ba2 (1)	Ba2 (1)	Ba2 (1)
	11.83%	Ba3 (2)	Ba3 (2)	Ba3 (2)
-	9.10%	Ca*	Ca (0)	Ca (0)
Series B	10.46%	Ca (0)	Ca (0)	Ca (0)
	11.83%	Ca (0)	Ca (0)	Ca (0)

<sup>\*</sup> Results under base case assumptions indicated by asterisk '\*'. Change in model-indicated rating (number of notches) is noted in parentheses.

**Worst-case scenarios:** When the rating was assigned, if the assumed default probability of 9.1% used in determining the initial rating was changed to 11.83% and the recovery rate of 35% was changed to 25%, the model-indicated rating for Serie A, Serie B and Serie C of A3(sf), Ba1(sf) and Ca(sf) would be Baa2(sf), Ba3(sf) and Ca(sf) respectively.

#### **Monitoring**

Moody's will monitor the transaction on an ongoing basis to ensure that it continues to perform in the manner expected, including checking all supporting ratings and reviewing periodic servicing reports. Any subsequent changes in the rating will be publicly announced and disseminated through Moody's Client Service Desk.

**Originator Linkage:** Strong. Santander will act as servicer, issuer accounts bank, liquidity facility provider and paying agent.

**Significant Influences:** In addition to the counterparty issues noted, the following factors may have a significant impact on the subject transaction's ratings: further deterioration in the real estate market causing longer the recovery lags and higher price declines than the stressed values which were assumed in our modelling.

Counterparty Rating Triggers	Condition	Remedies
Issuer Accounts Bank	Loss of Baa3 or P-3	Replace/Eligible guarantor
Liquidity Facility Provider	Loss of Baa3 or P-3	Set up deposit in entity rated at least Baa3 or P-3

**Monitoring Report:** Moody's has reviewed the standard monitoring report (publicly available at the management company website for previous similar deals) and would welcome the following important data in addition to the information reflected on the report:

- » All the transaction's triggers details
- » The amount of gross excess spread before write offs
- » The cumulative 90 days "defaults" (as obtained for the rating process of the deal)
- » Quarterly loan-by-loan pool evolution reports (including recovery data)
- » Specific data related to the credit lines evolution and the associated daily purchase mechanism

#### **Representations and Warranties**

The Rule 17g-7 Report of Representations and Warranties is hereby incorporated by reference and can be found at <a href="http://www.moodys.com/viewresearchdoc.aspx?docid=PBS\_SF347458">http://www.moodys.com/viewresearchdoc.aspx?docid=PBS\_SF347458</a>.

#### Moody's Related Research

For a more detailed explanation of Moody's approach to this type of transaction as well as similar transactions please refer to the following reports:

#### Methodology Used:

» Moody's Approach to Rating EMEA SME Balance Sheet Securitisation, May 2013 (SF294868)

#### **Rating Implementation Guidance:**

» Framework for De-Linking Hedge Counterparty Risks from Global Structured Finance Cashflow Transactions Moody's Methodology, October 2010 (SF73248)

#### **Credit Opinion:**

» Banco Santander S.A. (Spain)

#### **Special Reports:**

- » V Score and Parameter Sensitivities in the EMEA Small-to-Medium Enterprise ABS Sector, June 2009 (SF155092)
- » Structural Features in the Spanish RMBS Market Artificial Write-Off Mechanisms: Trapping the Spread", January 2004 (SF29881)

To access any of these reports, click on the entry above. Note that these references are current as of the date of publication of this report and that more recent reports may be available. All research may not be available to all clients.

ASSET-BACKED SECURITIES

# Appendix 1: Originator's Underwriting and Collection Practices

Originator Ability:	Th ace an	With close to EUR 1.3 trillion, Santander is Spain's largest banking group and among the 15 largest banking groups in Europe. The group enjoys leading market positions in several major markets. With around one-third of the group's gross loans, the UK accounts for the largest share, followed by Spain with 28%, Brazil at 11% and US at 6% closely followed by Portugal, Germany and Chile each with a 4% share. By profits, however, developing markets account for more than 50% of the group's earnings, with Brazil being the major driver.		
Sales and Marketing Practices:	Sa	ntander provides services to its customers through a multi-channel distribution:		
	<b>»</b>	Branch network in Spain: N/A		
	»	Employees in Spain: N/A		
Underwriting Policies and Procedures:	*	<ul> <li>Banco Santander has established two different approaches when sanctioning a new transaction, which can be broadly summarised as:</li> <li>"Standardised": For customers for whom the bank's exposure is below €500,000 a more automated process is applied, mainly based on a scoring system.</li> <li>"Individualised": For customers for whom the bank's exposure is €500,000 or above, a risk analyst is assigned to the transaction.</li> </ul>		
	*	In the "Standardised" approach, most of the origination is performed at the branch level. The branch is responsible for collecting all the information related to the obligor's credit quality, which comprises a variety of data sources including financial and tax reports, as well as checks with credit bureaus such as RAI, Experian and CIRBE for adverse credit. When all data is gathered, the branch creates an electronic file. The basis of the approval system is an automated scoring system, although the branch can reject applications deemed not viable.		
	*	In the "Individualised" approach, following the identification of the customer's financing needs a credit analyst is assigned from the beginning to the end of the approval process. The process includes regular visits to the customer as well as the usual data and documentation gathering. Obligors are assigned a rating, and the system also assigns an expected loss specific to the type of exposure.		
	»	Several internal rating and credit scoring systems are in place which play a key role in Santander's underwriting process. The entity has four different models: three for SMEs according to size, and one for large corporates. The internal rating system for corporate assesses six quantitative and qualitative aspects of the obligor. Ratings are updated annually (when the financial statements are published) or more often if an alert is triggered. The scoring system for self-employed individuals is a very efficient tool, with scores updated monthly. The standardised and individualised approaches have already been certified by the Bank of Spain (therefore the size of regulatory capital needed is estimated with them).		
	<b>»</b>	Loan applications are approved at different levels, whereby the required authority depends on the amount, maturity and guarantees of the transaction. The highest approval level is the Executive Risk Management Board.		
	»	Business segment: Risk metrics in the approval process:  - Ratings: essential element in the analysis. Controls are set up to ensure that the ratings are used in analysing the risk of each loan. If the rating has not been updated the system rejects the operation.  - System of risk adjusted prices. This complements the assessment of risk adjusted return at customer level, calculated monthly as benchmark spread (risk cost) versus margin on risk (customer level margin).		
Collateral Valuation Policies and Procedures:	»	Banco Santander uses 17 approved independent valuation companies.		
	»	The valuator for each transaction is selected in a centralised manner by SIBASA (part of the group), which is in charge of supervising the whole valuation process (also for broker originated loans), including the quality control of the valuators.		
	<b>»</b>	It is worth mentioning that if the purchase price of the property is lower than the valuation, Banco Santander will take the lower of the two.		
	»	Quality of valuations in Spain is standardised by the Bank of Spain, which certifies valuators or Sociedades de Tasacion.		
Closing Policies and Procedures:	»	Random internal audits are carried out to double-check the inputs fed into the system.		
	<b>»</b>	At closing all the documentation is scanned and a digital file is created.		
	»	Banco Santander is in line with the Spanish standards.		
Credit Risk Management:	<b>»</b>	Banco Santander presents 17 regional units (one per region in Spain) with an average of 43 staff in each unit.		
Originator Stability:	Ва	inco Santander, S.A. (Santander) (Baa2/P-2; Negative Outlook)		
Quality Controls and Audits:	» »	Santander is regulated by the Bank of Spain and carries out annual external audits The pool to be securitised has been audited.		
Regulated by:	»	Bank of Spain		
Management Strength and Staff Quality	»	Banco Santander is a well established originator with a high level of sophistication.		

Arrears Management:		
Number of Receivables per Collector:	*	Not Available.
Staff Description:	»	Banco Santander branches are divided into three different categories depending on their arrears levels, and up to 95% of branch staff incentives are linked to arrears management. The bank combines the strength of its internal resources with the support of some external entities.
	»	In addition to the branch, and these external companies, Banco Santander allocates 84 staff (internally) for transactions less than 90 days in arrears, 26 staff for transactions between 91 and 150 days in arrears, and 79 staff for transactions above 151 days in arrears.
Early Stage Arrears Practices:	»	Transactions up to 30 days in arrears are monitored by the branch, although from day 10 external contact centres might also be utilised.
	»	From day 30 onwards, the transaction could be monitored by the branch as well as experts from the correspondent regional unit.
	<b>»</b>	From day 91 to day 150, the recovery of transactions below €30,000 are outsourced externally.
	»	Obligors under the "Individualised" approach (i.e. those with total exposure of €500,000 or above) are managed by the specific analyst originally assigned to cover these assets in arrears .
Late Stage Arrears Practices:	»	If after 151 days the arrears have not been resolved (either repayment or renegotiation), the bank prepares for the commencement of litigation procedures. Transactions below €30,000 are outsourced to external lawyers (Banco Santander works with 156 different law firms throughout Spain).
	»	The auction usually takes place no less than 18 months from the moment the claim is submitted
Average Time to Repossess:	<b>»</b>	Not Available
Loan Modifications:	*	Not Available

» contacts continued from page 1

#### ADDITIONAL CONTACTS:

Frankfurt: +49.69.2222.7847 Madrid: +34.91.414.3161 Milan: +39.02.3600.6333 Paris: +33.1.7070.2229 New York: +1.212.553.1653 Report Number: SF354097

© 2014 Moody's Corporation, Moody's Investors Service, Inc., Moody's Analytics, Inc. and/or their licensors and affiliates (collectively, "MOODY'S"). All rights reserved.

CREDIT RATINGS ISSUED BY MOODY'S INVESTORS SERVICE, INC. ("MIS") AND ITS AFFILIATES ARE MOODY'S CURRENT OPINIONS OF THE RELATIVE FUTURE CREDIT RISK OF ENTITIES, CREDIT COMMITMENTS, OR DEBT OR DEBT-LIKE SECURITIES, AND CREDIT RATINGS AND RESEARCH PUBLICATIONS PUBLISHED BY MOODY'S ("MOODY'S PUBLICATIONS") MAY INCLUDE MOODY'S CURRENT OPINIONS OF THE RELATIVE FUTURE CREDIT RISK OF ENTITIES, CREDIT COMMITMENTS, OR DEBT OR DEBT-LIKE SECURITIES. MOODY'S DEFINES CREDIT RISK AS THE RISK THAT AN ENTITY MAY NOT MEET ITS CONTRACTUAL, FINANCIAL OBLIGATIONS AS THEY COME DUE AND ANY ESTIMATED FINANCIAL LOSS IN THE EVENT OF DEFAULT. CREDIT RATINGS DO NOT ADDRESS ANY OTHER RISK, INCLUDING BUT NOT LIMITED TO: LIQUIDITY RISK, MARKET VALUE RISK, OR PRICE VOLATILITY. CREDIT RATINGS AND MOODY'S OPINIONS INCLUDED IN MOODY'S PUBLICATIONS ARE NOT STATEMENTS OF CURRENT OR HISTORICAL FACT. MOODY'S PUBLICATIONS MAY ALSO INCLUDE QUANTITATIVE MODEL-BASED ESTIMATES OF CREDIT RISK AND RELATED OPINIONS OR COMMENTARY PUBLISHED BY MOODY'S ANALYTICS, INC. CREDIT RATINGS AND MOODY'S PUBLICATIONS DO NOT CONSTITUTE OR PROVIDE INVESTMENT OR FINANCIAL ADVICE, AND CREDIT RATINGS AND MOODY'S PUBLICATIONS ARE NOT AND DO NOT PROVIDE RECOMMENDATIONS TO PURCHASE, SELL, OR HOLD PARTICULAR SECURITIES. NEITHER CREDIT RATINGS NOR MOODY'S PUBLICATIONS COMMENT ON THE SUITABILITY OF AN INVESTMENT FOR ANY PARTICULAR INVESTOR. MOODY'S ISSUES ITS CREDIT RATINGS AND PUBLISHES MOODY'S PUBLICATIONS WITH THE EXPECTATION AND UNDERSTANDING THAT EACH INVESTOR WILL, WITH DUE CARE, MAKE ITS OWN STUDY AND EVALUATION OF EACH SECURITY THAT IS UNDER CONSIDERATION FOR PURCHASE, HOLDING, OR SALE.

MOODY'S CREDIT RATINGS AND MOODY'S PUBLICATIONS ARE NOT INTENDED FOR USE BY RETAIL INVESTORS AND IT WOULD BE RECKLESS FOR RETAIL INVESTORS TO CONSIDER MOODY'S CREDIT RATINGS OR MOODY'S PUBLICATIONS IN MAKING ANY INVESTMENT DECISION. IF IN DOUBT YOU SHOULD CONTACT YOUR FINANCIAL OR OTHER PROFESSIONAL ADVISER.

ALL INFORMATION CONTAINED HEREIN IS PROTECTED BY LAW, INCLUDING BUT NOT LIMITED TO, COPYRIGHT LAW, AND NONE OF SUCH INFORMATION MAY BE COPIED OR OTHERWISE REPRODUCED, REPACKAGED, FURTHER TRANSMITTED, TRANSFERRED, DISSEMINATED, REDISTRIBUTED OR RESOLD, OR STORED FOR SUBSEQUENT USE FOR ANY SUCH PURPOSE, IN WHOLE OR IN PART, IN ANY FORM OR MANNER OR BY ANY MEANS WHATSOEVER, BY ANY PERSON WITHOUT MOODY'S PRIOR WRITTEN CONSENT.

All information contained herein is obtained by MOODY'S from sources believed by it to be accurate and reliable. Because of the possibility of human or mechanical error as well as other factors, however, all information contained herein is provided "AS IS" without warranty of any kind. MOODY'S adopts all necessary measures so that the information it uses in assigning a credit rating is of sufficient quality and from sources MOODY'S considers to be reliable including, when appropriate, independent third-party sources. However, MOODY'S is not an auditor and cannot in every instance independently verify or validate information received in the rating process or in preparing the Moody's Publications.

To the extent permitted by law, MOODY'S and its directors, officers, employees, agents, representatives, licensors and suppliers disclaim liability to any person or entity for any indirect, special, consequential, or incidental losses or damages whatsoever arising from or in connection with the information contained herein or the use of or inability to use any such information, even if MOODY'S or any of its directors, officers, employees, agents, representatives, licensors or suppliers is advised in advance of the possibility of such losses or damages, including but not limited to: (a) any loss of present or prospective profits or (b) any loss or damage arising where the relevant financial instrument is not the subject of a particular credit rating assigned by MOODY'S.

To the extent permitted by law, MOODY'S and its directors, officers, employees, agents, representatives, licensors and suppliers disclaim liability for any direct or compensatory losses or damages caused to any person or entity, including but not limited to by any negligence (but excluding fraud, willful misconduct or any other type of liability that, for the avoidance of doubt, by law cannot be excluded) on the part of, or any contingency within or beyond the control of, MOODY'S or any of its directors, officers, employees, agents, representatives, licensors or suppliers, arising from or in connection with the information contained herein or the use of or inability to use any such information.

NO WARRANTY, EXPRESS OR IMPLIED, AS TO THE ACCURACY, TIMELINESS, COMPLETENESS, MERCHANTABILITY OR FITNESS FOR ANY PARTICULAR PURPOSE OF ANY SUCH RATING OR OTHER OPINION OR INFORMATION IS GIVEN OR MADE BY MOODY'S IN ANY FORM OR MANNER WHATSOEVER.

MIS, a wholly-owned credit rating agency subsidiary of Moody's Corporation ("MCO"), hereby discloses that most issuers of debt securities (including corporate and municipal bonds, debentures, notes and commercial paper) and preferred stock rated by MIS have, prior to assignment of any rating, agreed to pay to MIS for appraisal and rating services rendered by it fees ranging from \$1,500 to approximately \$2,500,000. MCO and MIS also maintain policies and procedures to address the independence of MIS's ratings and rating processes. Information regarding certain affiliations that may exist between directors of MCO and rated entities, and between entities who hold ratings from MIS and have also publicly reported to the SEC an ownership interest in MCO of more than 5%, is posted annually at <a href="https://www.moodys.com">www.moodys.com</a> under the heading "Shareholder Relations — Corporate Governance — Director and Shareholder Affiliation Policy."

For Australia only: Any publication into Australia of this document is pursuant to the Australian Financial Services License of MOODY'S affiliate, Moody's Investors Service Pty Limited ABN 61 003 399 657AFSL 336969 and/or Moody's Analytics Australia Pty Ltd ABN 94 105 136 972 AFSL 383569 (as applicable). This document is intended to be provided only to "wholesale clients" within the meaning of section 761G of the Corporations Act 2001. By continuing to access this document from within Australia, you represent to MOODY'S that you are, or are accessing the document as a representative of, a "wholesale client" and that neither you nor the entity you represent will directly or indirectly disseminate this document or its contents to "retail clients" within the meaning of section 761G of the Corporations Act 2001. MOODY'S credit rating is an opinion as to the creditworthiness of a debt obligation of the issuer, not on the equity securities of the issuer or any form of security that is available to retail clients. It would be dangerous for "retail clients" to make any investment decision based on MOODY'S credit rating. If in doubt you should contact your financial or other professional adviser.

