Moody's **INVESTORS SERVICE**

NEW ISSUE REPORT

Fondo de Titulización de Activos PYMES Santander 8

ADC/CNAT Leans/Casin

Closing Date

20 May 2014

Table of Contents

DEFINITIVE RATINGS	1
ASSET SUMMARY	1
ASSET SUMMARY (CONTINUED)	2
LIABILITIES, CREDIT ENHANCEMENT	
AND LIQUIDITY	2
COUNTERPARTIES	2
MOODY'S VIEW	3
STRENGTHS AND CONCERNS	4
STRUCTURE, LEGAL ASPECTS AND ASSOCIATED RISKS	5
ORIGINATOR PROFILE, SERVICER	
PROFILE AND OPERATING RISKS	8
COLLATERAL DESCRIPTION	9
CREDIT ANALYSIS	11
BENCHMARKING ANALYSIS	13
PARAMETER SENSITIVITIES	16
MONITORING	16
REPRESENTATIONS AND WARRANTIES	16
MOODY'S RELATED RESEARCH	17
APPENDIX 1: ORIGINATOR'S	
UNDERWRITING AND COLLECTION	
PRACTICES	18

Analyst Contacts

Gaston Wieder Analyst +34.91.768.8247 gaston.wieder@moodys.com Thorsten Klotz Managing Director - Structured Finance +49.69.70730.734 thorsten.klotz@moodys.com

» contacts continued on the last page

MOODY'S CLIENT SERVICES: London: +44.20.7772.5454 clientservices.emea@moodvs.com Monitoring: monitor.abs@moodys.com

ADDITIONAL CONTACTS: Website: www.moodys.com

ADS/ SIME LOans/ Spain								
Defir	nitive R	Ratings						
Series	Rating	Amount (€ million)		Legal Final Maturity	Coupon	Subordi- nation*	Reserve Fund*	Total Co Enhancement

Series	Rating	Amount (€ million)	% of Notes*	Legal Final Maturity	Coupon	Subordi- nation*	Reserve Fund*	Total Credit Enhancement*, **
A	A1 (sf)	1,317.5	85%	Apr-50	3mEur + 0.40%	15%	20%	35%
В	Baa1 (sf)	232.5	15%	Apr-50	3mEur + 0.50%	0%	20%	20%
С	Ca (sf)	340.0	20%	Apr-50	3mEur + 0.50% +Extra part	0%	0%	0%
Total		1,860.0						

The ratings address the expected loss posed to investors by the legal final maturity. In Moody's opinion the structure allows for timely payment of interest and ultimate payment of principal at par on or before the rated final legal maturity date. Moody's ratings address only the credit risks associated with the transaction. Other non-credit risks have not been addressed, but may have a significant effect on yield to investors.

* Expressed as % of securitised pool.

** No benefit attributed to excess spread.

The subject transaction is a cash securitisation of small- and medium-sized enterprise (SME) and self-employed individual loans extended to obligors located in Spain, and is a pseudostatic structure (i.e. daily acquisition of new draw-downs of the securitised credit lines until their maturity date). The portfolio consists of credit lines and standard loans, some secured by real estate and some unsecured, used mainly to fund general working capital and longterm business expansion.

Asset Summary (audited pool-cut 5 May 2014)

Sellers/Originators:	Banco Santander, S.A. (Santander) (Baa1/P-2; Stable Outlook)		
Servicer(s):	Santander		
Receivables:	Standard loans and credit lines granted to Spanish SMEs and self-employed individuals		
Methodologies Used:	Moody's Global Approach to Rating SME Balance Sheet Securitizations (SF350183)		
Model Used:	ABSROM and CDOROM		
Total Amount:	€1,590.6 million (definitive pool selected at closing: €1,550 million)		
Length of Revolving Period:	Pseudo-static: Daily acquisition of new draw-downs of the securitised credit lines until their maturity date.		
Number of Loans/Credit Lines:	23,404		
Number of Borrowers:	20,779 (20,728 when taking into account groups)		
Effective Number:	970		
WA Remaining Term:	3.2 yrs		

Asset Summary (Continued)

WA Seasoning:	2.1 years
WAL Years:	1.9 years (assuming 0% CPR)
Avg. Interest Rate:	4.43%
WA Current loan to value (LTV) (First Lien):	75.6% (100% of mortgage secured sub-pool is first lien, but this sub-pool represents only 5.2% of the total pool)
Delinquency Status:	No assets more than 15 days in arrears at closing (2.3% as per audited poolcut).

Liabilities, Credit Enhancement and Liquidity

Excess Spread Range:	None guaranteed as transaction is unhedged
Credit Enhancement/Reserves:	20% reserve fund
	Subordination of the notes
	Pool spread
Form of Liquidity:	Cash reserve and principal to pay interest
Number of Interest Payments Covered by Liquidity:	No liquidity line for interest payments. However, at closing, the cash reserve covers more than three years of interest and senior fees, even considering three-month EURIBOR of 4% and 0.5% of stressed senior fees
% of Reserve Fund Dedicated to Liquidity:	None. The cash reserve does not have a liquidity ledger
Interest Payments:	Quarterly in arrears on each payment date
Principal Payments:	Pass-through on each payment date
Payment Dates:	16 January, 16 April, 16 July and 16 October
Hedging Arrangements:	None

Counterparties

Issuer:	FONDO DE TITULIZACIÓN DE ACTIVOS PYMES SANTANDER 8
Sellers/Originators:	Santander
Servicer:	Santander
Back-up Servicer:	None
Back-up Servicer Facilitator:	Santander de Titulización plays this role as part of its functions as management company
Cash Manager:	Santander de Titulización S.G.F.T; S.A
Back-up Cash Manager:	None
Interest Rate Swap Counterparty:	Not applicable
F/X Swap Counterparty:	Not applicable
Basis Counterparty:	Not applicable
Issuer Account Bank:	Santander
Collection Account Bank:	Santander
Paying Agent:	Santander
Note Trustee (Management Company):	Santander de Titulización S.G.F.T; S.A (Not Rated)
Issuer Administrator:	Santander de Titulización S.G.F.T; S.A (Not Rated)
Arranger:	Santander
Lead Managers:	Santander
	Santander de Titulización S.G.F.T; S.A (Not Rated)
Other Parties:	N/A

This publication does not announce a credit rating action. For any credit ratings referenced in this publication, please see the ratings tab on the issuer/entity page on <u>www.moodys.com</u> for the most updated credit rating action information and rating history.

Moody's View

Outlook for the Sector:	Negative
Unique Feature:	Automatic repurchase of additional draw-down amounts on credit lines
Degree of Linkage to Originator:	Strong. Santander will act as servicer, liquidity line provider, issuer account bank and paying agent.
Originator's Securitisation History:	
Number of Precedent Transactions in Sector:	Fifteen precedent SME transactions originated by Santander
% of Book Securitised:	NA
Behaviour of Precedent Transactions:	The performance of previous SME deals originated by Santander is worse than the market average.
Key Differences between Subject and Precedent Transactions:	NA
Portfolio Relative Performance:	
Default Rate Assumed/Ranking:	9.13%. Comparison on Default Rate can be found in the "Benchmarking Analysis" section.
Coefficient of Variation (CoV) Assumed on Default Rate/Ranking:	63.9%. Comparison on CoV can be found in "Benchmarking Analysis" section.
Recovery Rate Assumed/Ranking:	35%. Comparison on Recovery Rate can be found in "Benchmarking Analysis" section.
Potential Rating Sensitivity:	
Chart Interpretation:	When the rating was assigned, if the assumed default probability of 9.13% used in determining the initial rating was changed to 11.87% and the recovery rate of 35% was changed to 25%, the model-indicated rating for Serie A, Serie B and Serie C of A1(sf), Baa1(sf) and Ca(sf) would be A3(sf), Ba1(sf) and Ca(sf) respectively.
Factors Which Could Lead to a Downgrade:	In addition to the counterparty linkage, the following factors may have a significant impact on the subject transaction's ratings: further deterioration in the real estate market (beyond the recovery lag and stress that was modelled) and regulatory changes either at national or regional level.

TABLE 1

			Recovery Rate	
	Portfolio WA Probability of Default (PD) Assumption ³	35%	30%	25%
	9.13%	A1*	A1 (0)	A1 (0)
Series A	10.50%	A1 (0)	A2 (1)	A2 (1))
	11.87%	A2 (1)	A3 (2)	A3 (2)
	9.13%	Baa1*	Baa1 (0)	Baa2 (1)
Series B	10.50%	Baa2 (1)	Baa3 (2)	Baa3 (2)
	11.87%	Baa3 (2)	Ba1 (3)	Ba1 (3)
	9.13%	Ca*	Ca (0)	Ca (0)
Series C	10.50%	Ca (0)	Ca (0)	Ca (0)
	11.87%	Ca (0)	Ca (0)	Ca (0)

1. Results are model-indicated ratings, which are one of the many inputs considered by Moody's rating committees, which take quantitative and qualitative factors into account in determining actual ratings. The analysis assumes that the deal has not aged. It is not Moody's intention to measure how the rating of the security might migrate over time, but rather, to measure how the initial rating of the security might have differed if key rating input parameters were varied.

2. Results under base-case assumptions indicated by '*'. Change in model-indicated rating (number of notches) is noted in parentheses.

 Moody's estimates a cumulative mean probability of default (PD) for the portfolio and the corresponding proxy rating applying its SME methodology, please refer to 'Refining the ABS SME Approach: Moody's Probability of Default Assumptions in the Rating Analysis of Granular Small and Mid-sized Enterprise Portfolios in EMEA' published in March 2009.

Strengths and Concerns

Strengths:

- » **Granular portfolio:** The audited portfolio's effective number of obligors is 970.
- » Short Weighted Average Life: The pool has a short weighted-average life (approximately 1.9 years) compared to other SME deals. This implies a lower degree of uncertainty regarding Moody's quantitative assumptions.
- » Diversified Pool: The debtors are located throughout Spain, with no single-region exposure exceeding 25%. The largest regions are Comunidad de Madrid and Catalonia, with a weight of 15.9% and 15.9%, respectively.
- » Portfolio Arrears: At closing loans more than 15 days in arrears were excluded from the definitive portfolio.

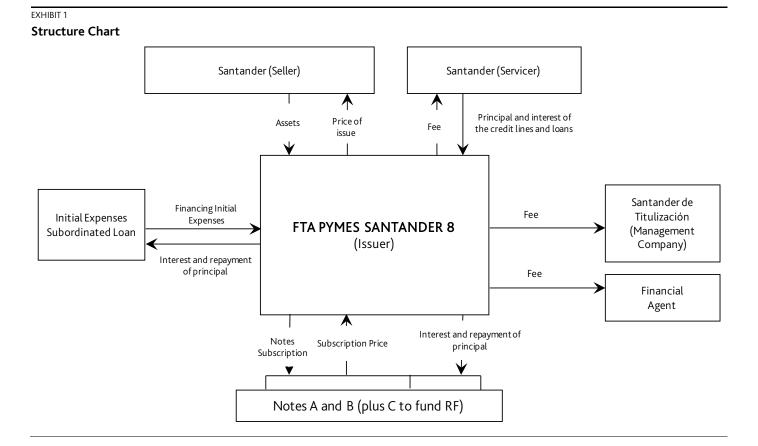
Concerns and Mitigants:

Moody's rating committees particularly focused on the following factors, listed in order of those most likely to affect the ratings:

- » High degree of linkage to originator: Besides acting as servicer, Santander holds the accounts receiving the pool collections and holding the reserve fund (commingling risk). It is also the liquidity line provider. Different triggers have been put in place in the deal to protect it against the different risks derived from this strong linkage. This feature has been taken into account in our analysis – as more fully explained in "Treatment of Concerns".
- » Exposure to real estate: Around 11.8% of the portfolio is exposed to the Construction and Building sector (according to Moody's industry classification). This feature has been taken into account in Moody's quantitative analysis – as more fully explained in the "Treatment of Concerns" section.
- » Complex Structure: The daily acquisition of new draw-downs of the securitised credit lines (until their maturity date) increase the structural complexity of the transaction. This feature has been taken into account in Moody's analysis – as more fully explained in "Treatment of Concerns".
- Interest rate risk: 74.2% of the pool balance consist of floating rate loans and 25.8% fixed rate loans, whereas the notes are floating liabilities. Therefore, the structure is exposed to interest rate and basis risk as the transaction is not protected by an interest rate swap. This feature has been taken into account in our analysis as described in the section "Structure, Legal Aspects and Associated Risks".
- » Bullet credits: Around 34.7% of the portfolio is bullet 11.4% corresponds to standard loans). This risk was treated in Moody's quantitative analysis – as further explained in "Treatment of Concerns".
- » Deferral of interest: The deferral of interest payments on series B is beneficial to the repayment of series A, but increases the expected loss on series B. The size of the reserve fund and the subordination address this potential deterioration on the expected loss.
- » Sovereign risk: The Spanish country ceiling is currently A1, which signifies the maximum rating that we will assign to a domestic issuer, including structured finance transactions backed by Spanish receivables.

We have taken this into account in our quantitative analysis, as further explained under "Treatment of Concerns."

Structure, Legal Aspects and Associated Risks



Allocation of Payments/Waterfall: On each quarterly payment date, the *Fondo's* available funds (i.e. amounts received from the portfolio, the reserve fund and interest earned on the transaction's accounts) will be applied in the following simplified order of priority:

- 1. Senior expenses
- 2. Interest on Series A and liquidity line (pro-rata)
- 3. Interest on Series B (if not deferred)
- 4. Principal repayment on Series A and B (sequential)
- 5. Interest on Series B (if deferred)
- 6. Reserve fund replenishment
- 7. Interest on Series C
- 8. Principal repayment on Series C
- 9. Junior costs

Allocation of Payments/PDL mechanism: A principal deficiency ledger (PDL) is defined as the negative difference between the principal available funds and a target principal amount. A target principal amount is the difference between the notes' outstanding principal (taking into account any amount withdrawn from the liquidity line for principal payments) and the performing assets. A non-performing asset is defined as (i) an asset with any amount due but unpaid for more than 12 months of the loans and six months for the credit lines, (ii) assets classified as such by the originator, or (iii) assets that have been written off according to management's discretion.

The "artificial write-off" speeds up the amortisation of nonperforming loans (NPLs); thus, the amount of notes collateralised by NPLs is minimised, and, consequently, the negative carry. However, the most significant benefit for the transaction is that the amount of excess spread trapped in the structure is larger (the excess spread between the "artificial write-off" time and the "natural write-off" time would otherwise be lost). Therefore, the transaction makes better use of the excess spread, allowing for lower levels of other credit enhancement figures.

Performance Triggers:

Trigger	Conditions	Consequence
Interest deferral	The cumulative (since closing) amount of written-off loans level exceeds 5%	Interest payments on series B will be brought to a more junior position (until the series senior to it is fully redeemed) and will be paid after the principal repayment.
Termination of Reserve Fund Amortisation	The arrears level exceeds 1.0%; or The reserve fund not funded at its required level on the previous payment date; or less than two years have elapsed since closing.	The target amount of the reserve fund will not be reduced on any payment date on which these occur.

Reserve Fund: The reserve fund has been funded up front, with the proceeds from the issuance of Series C, for an amount equal to 20% of the notes. It provides both credit and liquidity protection to the notes.

After the first two years of the transaction, the reserve fund may amortise over the life of the transaction so that it amounts to the lower of the following:

» 20% of the initial balance of Series A and B notes

The higher of:

- » 40% of the outstanding balance of Series A and B notes
- » 10% of the initial balance of Series A and B notes

The reserve fund will be used to cover potential shortfalls on interest or principal on an ongoing basis.

Assets:

Asset transfer:

True Sale: According to the legal opinion received, the sale of credit rights has been carried out in compliance with Spanish securitisation law.

Bankruptcy Remoteness: Under Spanish securitisation law, a Spanish SPV (*Fondo de Titulización/Fondo de Titulización Hipotecaria* or FTA/FTH) is not subject to the Spanish Insolvency Act. Only the management company, acting in the best interest of the noteholders, can decide to liquidate the *Fondo*.

Claw-back risk upon default of the originator: Claw-back risk is limited to those activities performed during a period of two years prior to the declaration of the bankruptcy estate, even in the absence of fraud. However, the activities performed under the regular business of the originator may not be cancelled under any circumstances, as the transfer of credit rights forms part of the normal activity of Santander.

Daily purchase of additional credit line drawdowns: The *Fondo* will purchase the additional draw-downs under the credit lines on a daily basis until their maturity, using the cash generated from principal repayment and prepayments (swept to the fund accounts every 48 hours) from the loans

and the other credit lines. According to Santander, the average utilization level in the credit lines sub-pool will normally be around 70-80%. If there is not enough cash in the treasury account, the fund will make use of a liquidity line (characteristics described below).

Every month, Santander will generate a public document with the list of additional draw-downs purchased by the *Fondo* and send it to the Spanish Securities and Exchange Commission (CNMV).

Liquidity Line: The liquidity line, provided by Santander, is linked to the treasury account (i.e. a negative balance in this account means the line has been drawn by that amount). A commission will only be charged for the drawn amounts. The size of the liquidity line will be equal to approx. 20% of the outstanding balance of Series A (such that the notes are eligible as collateral for repo deals with the ECB). However, this amount does not cover the worst case scenario (i.e. all the lines are drawn to 105% of their limits) so, in case a higher amount was needed, a new limit will be automatically established equal to the difference between 105% of the maximum balance of the credit lines if fully drawn and its total current balance as of that date. Under these circumstances, the deal will be liquidated in the next payment date.

Meanwhile a daily repurchase mechanism is in place, any amount drawn from the liquidity line will be reimbursed on a daily basis, if possible, as new cash from principal payments are deposited in the treasury account.

A trigger is in place to protect the liquidity line from a possible downgrade of the short-term rating of the treasury account/liquidity line provider. If Santander's long-term or short-term rating falls below Baa3 or P-3 respectively, it will have to deposit an amount sufficient to cover the worst case scenario with an entity rated at least Baa3 or P-3

Interest Rate Mismatch: 25.8% of the portfolio corresponds to fixed-rate assets and 74.2% to floating-rate loans (mainly linked to 12-month, 6-month and 3-month EURIBOR), whereas the notes will be floating liabilities (three-month EURIBOR). As a result, the *Fondo* will be subject to base rate mismatch risk on the floating portion of the portfolio (i.e. the risk that the reference rate used to compute the interest amount payable on the notes will differ from the interest rate payable on the underlying assets) and fixed-floating risk (i.e. the risk that the reference rate of the notes will differ from the interest rates payable on this portion of the portfolio).

Our analysis takes into account the potential interest rate exposure and is based on the observed historical volatility between the interest rate payable on the notes and the respective interest rates payable by the assets. The resulting adjustment to the gross margin on the loans would currently be in the range of 50bps.

The fixed-floating risk is quantified by making stressed assumptions on the evolution of the 3-month EURIBOR over a period equivalent to the weighted-average remaining term of the fixed-rate sub-pool.

Servicer: Baa1 entity. Management company acting as BUS facilitator. Not BUS trigger in place but enough liquidity (20% RF) is available to comply with Moody's framework to achieve an A1 rating.

Cash Commingling: Santander collects all of the payments from the loans in its portfolio under a direct debit scheme into its account and transfers them every two days to an account in the name of the SPV. In the event of insolvency of Santander, until notification is delivered to the relevant debtors to redirect their payments, any payments made by the underlying debtors will continue to be collected by Santander and may be commingled with other funds belonging to Santander. **Mitigant**: The following mechanisms have been put in place to mitigate this risk:

- » Triggers are in place to protect the treasury account from a possible downgrade of the Guaranteed Investment Contract (GIC) provider's ratings. If Santander's long- term or short-term rating falls below Baa3 or P-3 respectively, it will have to find a suitably rated guarantor or substitute.
- » Santander may notify the debtors of the transfer of the loans. The management company also has the ability to carry out the notification.

Set-off: 100% of obligors have accounts with the seller.

Mitigant: Set-off risk is very limited because only unpaid instalments prior to the declaration of insolvency might be offset against the deposits hold by the debtors (considered as fully due and payable prior to the insolvency).

Originator Profile, Servicer Profile and Operating Risks

Date of Operations Review:

Full review Q4 2011; Partial (update) review Q4 2013

Originator Background: Santander

Rating:	Baa1/P-2	
Financial Institution Group Outlook for Sector:	Negative	
Ownership Structure:	N/A	
Asset Size:	N/A	
% of Total Book Securitised:	N/A	
Transaction as % of Total Book:	N/A	
% of Transaction Retained:	100%	

Servicer & Back-Up Servicer Background: Santander

Rating:	Baa1/P-2
Total Number of Receivables Serviced:	Not made available
Number of Staff:	Not made available
Servicer Assessment:	
Strength of Back-up Servicer Arrangement:	N/A
Back-up Servicer and Its Rating:	N/A
Ownership Structure:	N/A
Regulated by:	N/A
Total Number of Receivables Serviced:	N/A
Number of Staff:	N/A

Originator Related Triggers

Key Servicer Termination Events:	Insolvency; intervention by the Bank of Spain; breach of service obligation resulting in being substituted as servicer; or at the request of the management company (acting in the best interest of the noteholders)
Downgrade of Original Servicer's Rating to Certain Level	N/A
Appointment of Back-up Servicer Upon:	N/A
Key Cash Manager Termination Events:	Insolvency
Notification of Obligors of True Sale	Insolvency; intervention by the Bank of Spain; breach of service obligation resulting in being substituted as servicer; or at the request of the management company (acting in the best interest of the noteholders).
Conversion to Daily Sweep	Sweeping at least every 48 hours since closing
Notification of Redirection of Payments to SPV's Account	Insolvency; intervention by the Bank of Spain; breach of service obligation resulting in being substituted as servicer; or at the request of the management company (acting in the best interest of the noteholders).
Accumulation of Set Off Reserve	N/A

Receivable Administration:		
Method of Payment:	100% by direct debit	
% of Obligors with Account at	100%	
Originator:		

Cash Manager: Santander de Titulización S.G.F.T; S.A

Rating:	Not Rated.				
Main Responsibilities:	Keeping the fund's accounts separate from that of the management company.				
	Complying with its formal, documentary and reporting duties to the Spanish Securities Market Commission (Comisión Nacional del Marcado de Valores or CNMV), the rating agencies and any other supervisory body.				
	Appointing and, if necessary, replacing and dismissing the auditor responsible for reviewing and audit the Fondo's annual accounts.				
	Complying with the calculation duties provided for, and taking the actions stipulated in the Deed of Constitution and in the Prospectus.				
	Checking that the amounts actually paid to the <i>Fondo's</i> matches the amounts that must be received by the <i>Fondo</i> , on the terms of issue of the pass-through certificates and on the terms of the relevant credits.				
	Calculating and determining on each determination date the principal to be amortised and repaid on each bond series on the relevant payment date.				
	Verifying that the amounts credited to the treasury account return the yield set in the agreement.				
	Instructing the transfer of funds between the various borrowing and lending accounts, and issuing all relevant payment instructions, including those allocated to servicing the bonds.				
	Calculating the available funds, the available funds for the notes amortisation, the liquidation available funds and the payment or withholding obligations to be complied with, and applying the same in the priority of payments or, as the case may be, in the liquidation priority of payments.				
	The management company may extend or amend the agreements entered into on behalf of the <i>Fondo</i> , and substitute, as necessary, each of the <i>Fondo's</i> service providers on the terms provided for in each agreement.				
Calculation Timeline:	Determination Date: Five days before the payment date.				
Back-up Cash Manager and Its Rating:	N/A				
Main Responsibilities of Back-up Cash Manager:	N/A				

Collateral Description

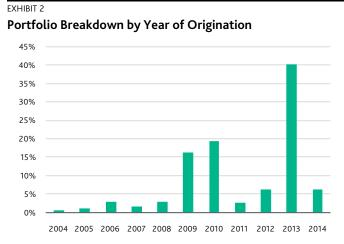


EXHIBIT 3

EXHIBIT 5

Portfolio Breakdown by Year of Maturity

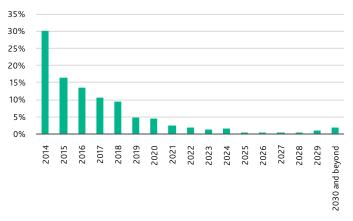
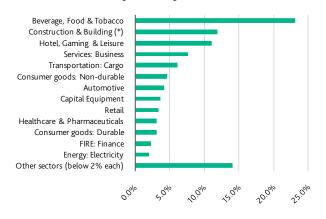


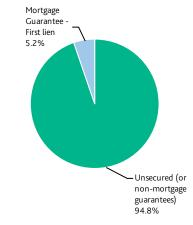
EXHIBIT 4

Portfolio Breakdown by Industry



(*) includes Real Estate Developers

Portfolio Breakdown by Guarantee Type



Audits: Performed by Deloitte, S.L. in compliance with the Spanish regulatory framework.

Product Description: The audited portfolio consists of standard loans and credit lines extended to Spanish companies and self-employed individuals. Some loans are secured by real estate (5.2% of total pool volume) but most are unsecured (71.4%). and most were granted to fund general working capital and/or long-term business expansion. The remaining 23.3% corresponds to unsecured credit lines.

The portfolio breakdown by company size is: 37.5% microenterprises (turnover less than €2 million), 57.7% SMEs (turnover between €2 million and €50 million), and 4.8% self-employed individuals. The loans and credit lines were originated mainly between 2009 and 2013, and have a weighted-average seasoning of 2.1 years and a weightedaverage remaining term of 3.2 years. The loan with the longest term matures in March 2047. Geographically, the pool is concentrated in Madrid (19.5%)and Catalonia (19.5%). Loans are either subject to French amortisation (65.3% of the total portfolio) or bullet amortisation (11.4% of the total portfolio), while credit lines (23.3% of the total portfolio), are bullet by product nature.

Around 4.9% of the portfolio corresponds to loans currently in an initial principal grace period expected on average to end in less than 8 months.

In terms of debtor concentration, the pool includes exposures up to 1% of the issuance amount. Around 11.8% of the portfolio is concentrated in the "Construction and Building" sector according to Moody's industry classification. The Real Estate Developer sector represents 5.4% of the total pool.

Eligibility Criteria:

The key eligibility criteria are as follows:

- » All loans granted to SMEs according to definition in 2003/361/CE and self-employed individuals
- » The pool will not include lease contracts or syndicated loans
- » The mortgaged real estate properties have been built and they are located in Spain
- » All the loans are euro-denominated and pay by direct debit
- » No loan is a renegotiation of a loan previously in arrears

» No loans more than 30 days in arrears included at closing.

Credit lines: A credit limit is set for each line; the client can make use of this credit line during a certain period (usually between 12-24 months). The main characteristics of the credit lines sub-pool are:

- » As of the audit date, the simple average utilization rate of the credit lines was 84%.
- » The evolution of the average drawn percentage in the pool can change significantly over time.
- » None of the lines in the pool can be renewed automatically (i.e. criteria applied is as tight as for firsttime origination). Nonetheless, once a line has matured, it will be removed from the pool even if renewed.
- » For one sixth of this sub-pool, the borrower is active in the Construction & Building sector.
- » All lines are unsecured.

Looking in detail at the credit lines product, some interesting characteristic to highlight are:

- » Santander can request additional real guarantees from the debtor if its credit quality deteriorates over time: to be provided in less than 30 days.
- » If the average drawn amount, over a three-month period, is lower than 50% of the credit limit established, the limit could be reduced to comply with this rule.
- » The debtor can request cancellation of the credit line.
- » In case of any termination event, the limit would be reduced automatically to the drawn amount at that moment in time. Additionally, Santander could request an early amortisation on the contract.
- » The credit limit could be exceeded if approved at branch level (procedure known as "*Excedidos*"). Typically, the limit is not exceeded by more than 5%, and the interest to be paid on the "extra" amounts is quite high compared to the standard interest. Santander will re-purchase any credit line that exceeds 5% of the limit (unless it is more than 90 days in arrears).
- » The standard process to pay interest periodically on the credit lines is to automatically drawn from the line itself. If the credit limit is exceeded due to this capitalisation, it is considered in arrears, but the interest will continue to be paid using the same mechanism until approximately day 150.

Additional Information on Borrowers:

Top Debtor Concentration:	1.0%	
Top 5 Debtors:	3.86%	
Top 10 Debtors:	7.12%	
Top 20 Debtors:	12.61%	
Industry Concentration:	Beverage, Food & Tobacco	23.1%
	Construction & Building	11.8%
	Hotel, Gaming & Leisure	11.1%
	Services: Business	7.6%
Geographic Diversity:	Catalonia (15.9%), Madrid (15.9 Andalusia (13.2%)	%) and

Additional Information on Portfolio:

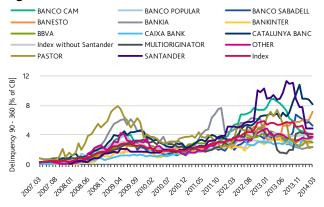
Number of Contracts:	23,404
Type of Contracts:	Standard loans and credit lines
Contract Amortisation Style:	65.3%% French; remainder bullet
% Large Corporates (annual turnover more than €50 million):	0%
% Bullet Loans:	11.4% (not including credit lines)
% Real Estate Developers:	5.4%
Avg. Interest Rate:	4.43%
LTV (first-lien):	75.6%
Guarantees:	Mortgage - First lien 5.2%; Non-mortgage - 94.8%

Credit Analysis

Precedent Transactions' Performance: Santander is one of the most active originators in the securitisation of SME loans in Spain. The performance of the originator's precedent transactions shows a worse performance than average in the market (details in exhibits 6 and 7).

EXHIBIT6

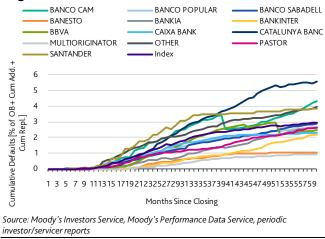
Spanish SME 90-360 Days Delinquency – trend by originator



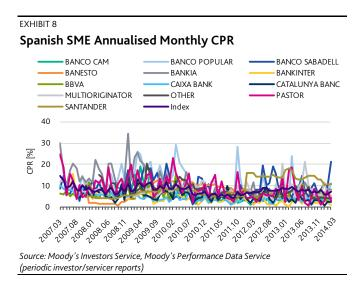
Source: Moody's Investors Service, Moody's Performance Data Service, periodic investor/servicer reports

EXHIBIT 7

Spanish SME Cumulative Defaults – seasoning by originator



Default Definition: In this transaction, a defaulted asset is defined as (i) an asset with any amount due but unpaid for more than 12 months of the loans and six months for the credit lines, (ii) assets classified as such by the originator or (iii) assets that have been written off according to management's discretion.



Data Quantity and Content: Moody's has received quarterly origination data in order to perform a vintage analysis. Additionally, Moody's has received line-by-line information on default probabilities according to Santander's internal ratings/scorings.

In addition, Moody's disposes of significant information about historical performance of previous Santander SME deals, as shown in exhibits 6 to 8.

In Moody's view, the quantity of data received is in line with those transactions which have achieved investment grade ratings in this sector. **Assumptions:** Note that other values within a range of the notional amount listed below may result in achieving the same ratings.

Assumptions

CPR:	10%			
Distribution:	Inverse Normal			
Default rate:	9.13%			
Standard deviation/mean:	63.9%			
Timing of default:	Flat over 2 years			
Recoveries:	Mean 35% (stochastic recoveries)			
Recovery lag:	50% (in second year after default) and 50% (in third year)			
Amortisation profile:	Actual pool amortisation			
Fees:	0.50%			
Fees floor:	€100,000			
EURIBOR (three-month):	4%			

Derivation of default rate assumption: Moody's analysed the performance monitoring data on previous deals as well as other sources of information (like macroeconomic data) to determine the default assumption.

Moody's has complemented the historical data analysis with a top-down approach, as detailed below.

Moody's split the portfolio into three sub-pools based on the economic sector in which the debtor was active: (i) Real Estate Developer, (ii) Construction and Building, and (iii) all other industries. Moody's rating proxies assumed are shown in the table below.

Borrower's main sector of activity	Rating Proxy
Construction & Building	B3
Real Estate Developer	Caa1/Caa2
Other industries	B1/B2

The above-mentioned assumptions include some adjustments that take into account the current macroeconomic environment (generally in the range of one to two notches) as well as the originator's underwriting ability. Moody's has taken into consideration the current performance of Santander's SME deals in its assumptions.

Moody's further adjusted the assumptions to account for the size of the companies (one notch down for micro/small enterprises and self-employed individuals). We also adjusted the PD assumptions according to the product type (one notch benefit was given to the credit lines sub-pool due to better expected performance compared to traditional loans sub-pool) and characteristics. For assets with a current or potential principal grace period or potential payment holiday, an additional 10% PD stress was applied. In addition to the adjustments described above, the PD assumption for the credit lines sub-pool was also stressed (additional 25% stress) to account for (i) a potential deterioration of its credit quality given its dynamic nature and (ii) the risk associated to the liquidity line being senior to the series A notes during the period in which additional draws will be purchased daily.

Timing of defaults: Moody's tested several 'timing of default curves' to assess the robustness of the ratings. In the base-case scenario, the 'timing of defaults curve' assumed is flat over 2 years (with a 12-month lag).

Derivation of Recovery Rate Assumption: Assumptions for recoveries were made on the basis of (i) historical recovery information provided specifically for this deal and data available from previous deals of Santander; (ii) statistical information on the Spanish SME market; (iii) feedback from Moody's corporate team; and (iv) other quantitative and pool-derived aspects.

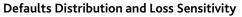
Modelling Approach: Given the number of assets and the size of the exposures in the portfolio (see section entitled "Collateral Description"), Moody's derived the default distribution curve by using the inverse normal density law. To determine such distribution, two main input parameters needed to be assessed: (i) the mean default probability of the portfolio, and (ii) the standard deviation of the default distribution (estimated using CDOROM).

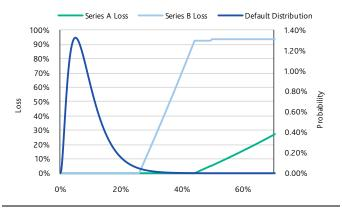
Moody's tested the credit enhancement levels by using its ABSROM cash flow model, which has been adjusted to take into account a number of structural features.

Moody's considered how the cash flow generated by the collateral was allocated to the parties within the transaction, and the extent to which various structural feature of the transaction might provide additional protection to investors, or act as a source of risk. In addition, Moody's analysed the strength of triggers to reduce the exposure of the portfolio to originator or servicer bankruptcy.

To determine the rating assigned to each series of notes, Moody's used an expected loss methodology that reflected the probability of default for each series of notes. With this purpose, and in order to allocate losses to the notes in accordance with their priority of payments and relatively size, Moody's built a cash flow model that reproduces many deal-specific characteristics (the main input parameter of the model is described in the table above). By weighting each default scenario's severity result on the notes with its probability of occurrence, Moody's calculated the expected loss average for each series of the notes as well as the expected average life. Moody's then compared the quantitative values to the Moody's idealised expected loss table to determine the ratings assigned to each series of the notes.

EXHIBIT 9





The green line in exhibit 9 represents each default scenario on the default distribution curve for the loss suffered by the notes (in our modeling). For default scenarios up to 43.86%, the line is flat at zero, hence the series A notes are not suffering any loss. The first default scenario under which the notes suffer a loss is 43.98%. The steepness of the curve then indicates the speed of the increase of losses suffered by the notes.

The rating of the notes has therefore been based on an analysis of:

- » The characteristics of the securitised pool
- » The macroeconomic environment
- » Sector-wide and originator specific performance data
- » Protection provided by credit enhancement and liquidity support against defaults and arrears in the pool
- » The legal and structural integrity of the issue

Treatment of Concerns:

- » High degree of linkage to originator (Commingling risk): The deal is exposed to commingling risk. Considering the deal characteristics and the mitigants in place, we have assessed the probability and impact of a default of Santander on the ability of the Issuer to meet its obligations under the transaction, including the impact of the loss of any cash held with Santander should it default and any loss that may be incurred after that time due to any delay in redirecting payments to a new account or taking any other appropriate action.
- » Exposure to real estate: Approximately 11.8% of the portfolio is exposed to the Construction and Building sector (according to Moody's industry classification). Moody's assumed a higher default probability for obligors operating in this industry (rating proxy of B3 for non-Real Estate Developers ; Caa1/Caa2 for Real

Estate Developers) than for the rest of obligors (rating proxy equal to B1/B2).

- » Complex Structure: The daily acquisition of new draw-downs of the securitised credit lines (until their maturity date) increase the structural complexity of the transaction. Moody's tested several scenarios related to (i) the potential credit risk increase of the credit lines sub-pool and (2) the adequate size of the liquidity line.
- Bullet credits: around 34.7% of the portfolio is bullet (11.4% standard loans which are bullets plus 23.3% credit lines). Moody's increased the PD for this subpool, taking into consideration an additional one-year exposure to default at the time of refinancing.

Sovereign risk: On 21 February 2014 we raised to A1 the Spanish country ceiling, which signifies the maximum rating that Moody's will assign to a domestic issuer, including structured finance transactions backed by Spanish receivables. Please see "<u>Moody's upgrades Spain's</u> government bond rating to Baa2; assigns positive outlook"

Spain's country ceiling captures our assessment of 'country' risks that need to be factored into the rating of all locally domiciled obligors (i.e. risks that arise from immutable political, institutional, financial and economic factors within the country). They include the risk of systemic economic disruption, the crystallisation of severe financial stability risks and factors implying regulatory and legal uncertainty such as the possibility of currency redenomination. The assessment of country risk takes into account a number of the same factors that we consider when determining a sovereign's credit strength.

Hence the highest achievable rating for most Spanish structured finance transactions is now A1(sf). This ceiling also applies to Spanish structured finance transactions issued by non-Spanish issuers, as these are backed entirely by Spanish assets with material exposure to the risks reflected in the country ceiling.

Benchmarking Analysis

Performance Relative to Sector: In Moody's view, the historical performance of 90-360 day delinquencies is worse than the sector index (see Chart 6 above). Please note that the performance shown is affected by several factors, such as the age of the transaction, the pool-specific characteristics, and the presence of a revolving period.

Spanish Benchmark Table

Deal Name	FTA PYMES Santander 8	FTA PYMES Santander 7	FTA PYMES Santander 5	FTA PYMES Santander 4	FTA Santander Empresas 10
Country	Spain	Spain	Spain	Spain	Spain
losing Date	20/05/2014	28/11/2013	14/05/2013	16/11/2012	24/11/2011
Currency of Rated Issuance	Euro	Euro	Euro	Euro	Euro
ated Notes Volume excluding NR and Equity)	1,550,000,000	2,040,000,000	1,710,000,000	2,650,000,000	4,700,000,000
Originator 1	Santander	Santander	Santander	Santander	Santander
ong-term Rating	Baa1	Baa2	Baa2	Baa2	Aa3
hort-term Rating	P-2	P-2	P-2	P-2	P-1
ervicer 1	Santander	Santander	Santander	Santander	Santander
ong-term Rating	Baa1	Baa2	Baa2	Baa2	Aa3
hort-term Rating	P-2	P-2	P-2	P-2	P-1
Contract Information (as % Total Pool)					
Fully) amortising contracts %	65.32%	54.24%	61.6%	38.8%	40.0%
ullet / balloon contracts %	34.68%	45.7%	38.4%	61.2%	60.0%
1ethod of payment - Direct Debit ninimum payment)	100%	100%	100%	100%	100%
loating rate contracts %	74.19%	82.24%	90.8%	84.25%	86.5%
ixed rate contracts %	25.81%	17.76%	9.2%	15.75%	13.5%
VA initial yield (Total Pool)	4.4%	5.2%	4.6%	6.2%	5.0%
VAL of Total Pool (in years)	1.9	1.5	2.3	2.0	1.6
VA seasoning (in years)	2.1	2.8	1.5	0.66	0.6
/A remaining term (in years)	3.2	2.3	3.8	2.9	2.4
ortfolio share in arrears > 30 days %	0.0%	0.0%	0.0%	0.0%	0.0%
lo. of contracts	25,404	25,958	21,558	27,297	25,153
Obligor Information (as % Total Pool)					
Io. of obligors	20,779	24,568	20,227	24,326	21,738
lame 1st largest industry	Beverage, Food &	Beverage, Food &	Construction &	Beverage, Food &	Construction &
<u> </u>	Tobacco	Tobacco	Building	Tobacco	Building
2nd largest industry	Construction & Building (incl. RED)	Construction & Building	Beverage, Food & Tobacco	Construction & Building	Beverage, Food & Tobacco
3rd largest industry	Hotel, Gaming & Leisure	Transportation: Cargo	Hotel, Gaming & Leisure	Consumer goods: Non- durable	Banking
ize % 1st largest industry	23.2%	20.8%	25.4%	20.9%	30.52%
2nd largest industry	11.8%	13.8%	16.1%	17.9%	13.53%
3rd largest industry	11.1%	5.5%	5.3%	6.4%	6.19%
ffective Number (obligor group level)	970	593	965	1530	341
ingle obligor (group) concentration %	0.98%	0.84%	1.00%	1.49%	2.13%
op 10 obligor (group) concentration %	6.94%	7.12%	5.4%	4.52%	12.33%
Collateral Information (as % Total Pool)					
VA RE collateralisation level (WA LTV)	75.6%	81.3%	84.2%	81.0%	84.6%
ollateralised by first lien mortgage	5.24%	2.84%	10.4%	5.0%	4.7%
Geographical Stratification (as % Total Po	ol)				
lame 1st largest region	Catalonia	Catalonia	Catalonia	Madrid	Madrid
2nd largest region	Madrid	Madrid	Madrid	Catalonia	Catalonia
rd largest region	Andalusia	Andalusia	Andalusia	Andalusia	Andalusia
ize % 1st largest region	15.91%	22.3%	20.1%	20.65%	29.25%
2nd largest region	15.85%	19.9%	19.6%	19.87%	19.97%
3rd largest region	13.19%	11.26%	12.8%	13.10%	10.42%
sset Assumptions					
Gross default / Net loss definition in this	12 months for	12 months for	12 months for	12 months for	12 months for
eal	loans/6months for credit lines	loans/6months for credit lines	loans/6months for credit lines	loans/6months for credit lines	loans/6months fo credit lines
ype of default / loss distribution	Inverse Normal	Inverse Normal	Inverse Normal	Inverse Normal	Montercarlo
100dy's equivalent rating for Non-RE	Ba/B2	Ba3/B1	B1/B2	Ba3/B1	Ba3/B1
ubboor					D2/C 1
	B3/Caa1	B3/Caa1	Caa1/Caa2	B3/Caa1	B3/Caa1
100dy's equivalent rating for RE subpool	B3/Caa1 9.13%	B3/Caa1 9.1%	Caa1/Caa2 16.46%	B3/Caa1 9.88%	10.70%
foody's equivalent rating for RE subpool fean gross default rate - initial pool					
foody's equivalent rating for RE subpool lean gross default rate - initial pool tdev.	9.13%	9.1%	16.46%	9.88%	10.70%
Aoody's equivalent rating for RE subpool Aean gross default rate - initial pool itdev. CoV	9.13% 5.83% 63.9%	9.1% 6.37% 70%	16.46% 6.6% 39.85%	9.88% 5.3% 53.7%	10.70% 4.8% 45.0%
subpool Moody's equivalent rating for RE subpool Mean gross default rate - initial pool Stdev. CoV Stochastic Recoveries modelled? Mean recovery rate	9.13% 5.83%	9.1% 6.37%	16.46% 6.6%	9.88% 5.3%	10.70% 4.8%

Deal Na	me	FTA PYMES Santander 8	FTA PYMES Santander 7	FTA PYMES Santander 5	FTA PYMES Santander 4	FTA Santander Empresas 10
Country		Spain	Spain	Spain	Spain	Spain
Correlati	on severity / default	10.00%	10.00%	10.00%	10.00%	10.00%
Correlati	on severity	10.00%	10.00%	10.00%	10.00%	10.00%
Prepaym	ent Rate(s)	10%	10%	10%	8%	8%
Fees		0.50% outstanding balance / 100,000 floor	0.50% outstanding balance / 100,000 floor	0.50% outstanding balance / 25,000 floor	0.50% outstanding balance / 25,000 floor	0.50% outstanding balance / 25,000 floor
Capital s	tructure (as % Total Pool) (*)					
Size of	Aaa rated class					80%
Aa3 rated class	Aa3 rated class					
	A3 rated class	85% (A1)	80%	80%	85%	
	Baa3 rated class	15% (Baa1)			15% (Baa2)	
	Ba3 rated class		20% (Ba1)			
	B1 rated class or below			20%		20%
Equity		20%	20%	20%	20%	20%
Reserve f	und	20%	20%	20%	20%	20%

(*) Initial ratings as of closing.

Parameter Sensitivities

Parameter sensitivities provide a quantitative, modelindicated calculation of the number of notches that a Moody's-rated structured finance security may vary if certain input parameters used in the initial rating process differed. The analysis assumes that the deal has not aged. It is not Moody's intention to measure how the rating of the security might migrate over time, but rather, to measure how the initial rating of the security might differ as certain key parameters vary.

Parameter sensitivities for this transaction were calculated in the following manner: Moody's assumed nine scenarios derived from the combination of mean default rate: 9.13% (base case), 10.50% (base plus half notch) and 11.87% (base plus one notch) and recovery rate: 35% (base case), 30% (base minus 5%) and 25% (base minus 10%). The 9.13% / 35% scenario represents the base-case assumptions used in the initial rating process.

The charts below show the parameter sensitivities for this transaction with respect to all Moody's rated tranches*.

TABLE 2				
	_		Recovery Rate	
	Portfolio WA PD Assumption	35%	30%	25%
	9.13%	A1*	A1 (0)	A1 (0)
Series A	10.50%	A1 (0)	A2 (1)	A2 (1))
	11.87%	A2 (1)	A3 (2)	A3 (2)
	9.13%	Baa1*	Baa1 (0)	Baa2 (1)
Series B	10.50%	Baa2 (1)	Baa3 (2)	Baa3 (2)
	11.87%	Baa3 (2)	Ba1 (3)	Ba1 (3)
	9.13%	Ca*	Ca (0)	Ca (0)
Series C	10.50%	Ca (0)	Ca (0)	Ca (0)
	11.87%	Ca (0)	Ca (0)	Ca (0)

* Results under base case assumptions indicated by asterisk '*'. Change in modelindicated rating (number of notches) is noted in parentheses.

Worst-case scenarios: When the rating was assigned, if the assumed default probability of 9.13% used in determining the initial rating was changed to 11.87% and the recovery rate of 35% was changed to 25%, the model-indicated rating for Serie A, Serie B and Serie C of A1(sf), Baa1(sf) and Ca(sf) would be A3(sf), Ba1(sf) and Ca(sf) respectively.

Monitoring

Moody's will monitor the transaction on an ongoing basis to ensure that it continues to perform in the manner expected, including checking all supporting ratings and reviewing periodic servicing reports. Any subsequent changes in the rating will be publicly announced and disseminated through Moody's Client Service Desk.

Originator Linkage: Strong. Santander will act as servicer, issuer accounts bank, liquidity facility provider and paying agent.

Significant Influences: In addition to the counterparty issues noted, the following factors may have a significant impact on the subject transaction's ratings: further deterioration in the real estate market causing longer the recovery lags and higher price declines than the stressed values which were assumed in our modelling.

Triggers	Condition	Remedies
Issuer Accounts Bank	Loss of Baa3 or P-3	Replace/Eligible guarantor
Liquidity Facility Provider	Loss of Baa3 or P-3	Set up deposit in entity rated at least Baa3 or P-3

Monitoring Report: Moody's has reviewed the standard monitoring report (publicly available at the management company website for previous similar deals) and would welcome the following important data in addition to the information reflected on the report:

- » All the transaction's triggers details
- » The amount of gross excess spread before write offs
- » The cumulative 90 days "defaults" (as obtained for the rating process of the deal)
- » Quarterly loan-by-loan pool evolution reports (including recovery data)
- » Specific data related to the credit lines evolution and the associated daily purchase mechanism
- » Detail on prepayments due to loan refinancing/restructuring

Representations and Warranties

The Rule 17g-7 Report of Representations and Warranties is hereby incorporated by reference and can be found at <u>https://www.moodys.com/researchdocumentcontentpage.as</u> px?docid=PBS_SF368182.

Moody's Related Research

For a more detailed explanation of Moody's approach to this type of transaction as well as similar transactions please refer to the following reports:

Methodology Used:

» Moody's Global Approach to Rating SME Balance Sheet Securitizations, January 2014 (SF350183)

Credit Opinion:

» Banco Santander S.A. (Spain)

Special Report:

» <u>Structural Features in the Spanish RMBS Market – Artificial Write-Off Mechanisms: Trapping the Spread</u>, January 2004 (SF29881)

To access any of these reports, click on the entry above. Note that these references are current as of the date of publication of this report and that more recent reports may be available. All research may not be available to all clients.

Appendix 1: Originator's Underwriting and Collection Practices

Originator Ability:	With total assets of close to EUR 1.1 trillion, Santander is Spain's largest banking group and among the 15 largest banking groups in Europe. The group enjoys leading market positions in several major markets. With around one-third of the group's net customer loans, the UK accounts for the largest share, followed by Spain with 25%, Brazil at 10% and US at 6% closely followed by Portugal, Germany and Chile each with a 4% share. By pre-provision income (PPI), however, developing markets account for more than 60% of the group's earnings, with Brazil being the major driver accounting for 41% of PPI.
Sales and Marketing Practices:	Santander provides services to its customers through a multi-channel distribution: Branch network in Spain: N/A
	Employees in Spain: N/A
Underwriting Policies and Procedures:	Banco Santander has established two different approaches when sanctioning a new transaction, which can be broadly summarised as:
	- "Standardised": For customers for whom the bank's exposure is below €500,000 a more automated process is applied, mainly based on a scoring system.
	 "Individualised": For customers for whom the bank's exposure is €500,000 or above, a risk analyst is assigned to the transaction.
	In the "Standardised" approach, most of the origination is performed at the branch level. The branch is responsible for collecting all the information related to the obligor's credit quality, which comprises a variety of data sources including financial and tax
	reports, as well as checks with credit bureaus such as RAI, Experian and CIRBE for adverse credit. When all data is gathered, the branch creates an electronic file. The basis of the approval system is an automated scoring system, although the branch can
	reject applications deemed not viable. In the "Individualised" approach, following the identification of the customer's financing needs a credit analyst is assigned from the beginning to the end of the approval process. The process includes regular visits to the customer as well as the usual data and documentation gathering. Obligors are assigned a rating, and the system also assigns an expected loss specific to the type of exposure.
	Several internal rating and credit scoring systems are in place which play a key role in Santander's underwriting process. The entity has four different models: three for SMEs according to size, and one for large corporates. The internal rating system for corporate assesses six quantitative and qualitative aspects of the obligor. Ratings are updated annually (when the financial statements are published) or more often if an alert is triggered. The scoring system for self-employed individuals is a very efficient tool, with scores updated monthly. The standardised and individualised approaches have already been certified by the Bank of Spain (therefore the size of regulatory capital needed is estimated with them).
	Loan applications are approved at different levels, whereby the required authority depends on the amount, maturity and guarantees of the transaction. The highest approval level is the Executive Risk Management Board. Business segment: Risk metrics in the approval process:
	 Ratings: essential element in the analysis. Controls are set up to ensure that the ratings are used in analysing the risk of each loan. If the rating has not been updated the system rejects the operation. System of risk adjusted prices. This complements the assessment of risk adjusted return at customer level, calculated monthly as benchmark spread (risk cost) versus margin on risk (customer level margin).
Collateral Valuation Policies and Procedures:	Banco Santander uses 17 approved independent valuation companies. The valuator for each transaction is selected in a centralised manner by SIBASA (part of the group), which is in charge of supervising the whole valuation process (also for broker originated loans), including the quality control of the valuators. It is worth mentioning that if the purchase price of the property is lower than the valuation, Banco Santander will take the lower of the two.
	Quality of valuations in Spain is standardised by the Bank of Spain, which certifies valuators or Sociedades de Tasacion.
Closing Policies and Procedures:	Random internal audits are carried out to double-check the inputs fed into the system.
	At closing all the documentation is scanned and a digital file is created.
	Banco Santander is in line with the Spanish standards.
Credit Risk Management:	Banco Santander presents 17 regional units (one per region in Spain) with an average of 43 staff in each unit.
Originator Stability:	Banco Santander, S.A. (Santander) (Baa1/P-2 ; Stable Outlook)
Quality Controls and Audits:	Santander is regulated by the Bank of Spain and carries out annual external audits The pool to be securitised has been audited.
Regulated by:	Bank of Spain
Management Strength and Staff Quality	Banco Santander is a well established originator with a high level of sophistication.

Arrears Management:	
Number of Receivables per Collector:	Not Available.
Staff Description:	Banco Santander branches are divided into three different categories depending on their arrears levels, and up to 95% of branch staff incentives are linked to arrears management. The bank combines the strength of its internal resources with the support of some external entities.
	In addition to the branch, and these external companies, Banco Santander allocates 84 staff (internally) for transactions less than 90 days in arrears, 26 staff for transactions between 91 and 150 days in arrears, and 79 staff for transactions above 151 days in arrears.
Early Stage Arrears Practices:	Transactions up to 30 days in arrears are monitored by the branch, although from day 10 external contact centres might also be utilised.
	From day 30 onwards, the transaction could be monitored by the branch as well as experts from the correspondent regional unit.
	From day 91 to day 150, the recovery of transactions below €30,000 are outsourced externally.
	Obligors under the "Individualised" approach (i.e. those with total exposure of €500,000 or above) are managed by the specific analyst originally assigned to cover these assets in arrears .
Late Stage Arrears Practices:	If after 151 days the arrears have not been resolved (either repayment or renegotiation), the bank prepares for the commencement of litigation procedures. Transactions below €30,000 are outsourced to external lawyers (Banco Santander works with 156 different law firms throughout Spain).
	The auction usually takes place no less than 18 months from the moment the claim is submitted
Average Time to Repossess:	Not Available
Loan Modifications:	Not Available

» contacts continued from page 1

ADDITIONAL CONTACTS: Frankfurt: +49.69.2222.7847 Madrid: +34.91.414.3161 Milan: +39.02.3600.6333 Paris: +33.1.7070.2229 New York: +1.212.553.1653

Report Number: SF369474

© 2014 Moody's Corporation, Moody's Investors Service, Inc., Moody's Analytics, Inc. and/or their licensors and affiliates (collectively, "MOODY'S"). All rights reserved.

CREDIT RATINGS ISSUED BY MOODY'S INVESTORS SERVICE, INC. ("MIS") AND ITS AFFILIATES ARE MOODY'S CURRENT OPINIONS OF THE RELATIVE FUTURE CREDIT RISK OF ENTITIES, CREDIT COMMITMENTS, OR DEBT OR DEBT-LIKE SECURITIES, AND CREDIT RATINGS AND RESEARCH PUBLICATIONS PUBLISHED BY MOODY'S ("MOODY'S PUBLICATIONS") MAY INCLUDE MOODY'S CURRENT OPINIONS OF THE RELATIVE FUTURE CREDIT RISK OF ENTITIES, CREDIT COMMITMENTS, OR DEBT OR DEBT-LIKE SECURITIES. MOODY'S DEFINES CREDIT RISK AS THE RISK THAT AN ENTITY MAY NOT MEET ITS CONTRACTUAL, FINANCIAL OBLIGATIONS AS THEY COME DUE AND ANY ESTIMATED FINANCIAL LOSS IN THE EVENT OF DEFAULT. CREDIT RATINGS DO NOT ADDRESS ANY OTHER RISK, INCLUDING BUT NOT LIMITED TO: LIQUIDITY RISK, MARKET VALUE RISK, OR PRICE VOLATILITY. CREDIT RATINGS AND MOODY'S OPINIONS INCLUDED IN MOODY'S PUBLICATIONS ARE NOT STATEMENTS OF CURRENT OR HISTORICAL FACT. MOODY'S PUBLICATIONS MAY ALSO INCLUDE QUANTITATIVE MODEL-BASED ESTIMATES OF CREDIT RISK AND RELATED OPINIONS OR COMMENTARY PUBLISHED BY MOODY'S ANALYTICS, INC. CREDIT RATINGS AND MOODY'S PUBLICATIONS DO NOT CONSTITUTE OR PROVIDE INVESTMENT OR FINANCIAL ADVICE, AND CREDIT RATINGS AND MOODY'S PUBLICATIONS ARE NOT AND DO NOT PROVIDE RECOMMENDATIONS TO PURCHASE, SELL, OR HOLD PARTICULAR SECURITIES. NEITHER CREDIT RATINGS NOR MOODY'S PUBLICATIONS COMMENT ON THE SUITABILITY OF AN INVESTMENT FOR ANY PARTICULAR INVESTOR. MOODY'S ISSUES ITS CREDIT RATINGS AND PUBLISHES MOODY'S PUBLICATIONS WITH THE EXPECTATION AND UNDERSTANDING THAT EACH INVESTOR WILL, WITH DUE CARE, MAKE ITS OWN STUDY AND EVALUATION OF EACH SECURITY THAT IS UNDER CONSIDERATION FOR PURCHASE, HOLDING, OR SALE,

MOODY'S CREDIT RATINGS AND MOODY'S PUBLICATIONS ARE NOT INTENDED FOR USE BY RETAIL INVESTORS AND IT WOULD BE RECKLESS FOR RETAIL INVESTORS TO CONSIDER MOODY'S CREDIT RATINGS OR MOODY'S PUBLICATIONS IN MAKING ANY INVESTMENT DECISION. IF IN DOUBT YOU SHOULD CONTACT YOUR FINANCIAL OR OTHER PROFESSIONAL ADVISER.

ALL INFORMATION CONTAINED HEREIN IS PROTECTED BY LAW, INCLUDING BUT NOT LIMITED TO, COPYRIGHT LAW, AND NONE OF SUCH INFORMATION MAY BE COPIED OR OTHERWISE REPRODUCED, REPACKAGED, FURTHER TRANSMITTED, TRANSFERRED, DISSEMINATED, REDISTRIBUTED OR RESOLD, OR STORED FOR SUBSEQUENT USE FOR ANY SUCH PURPOSE, IN WHOLE OR IN PART, IN ANY FORM OR MANNER OR BY ANY MEANS WHATSOEVER, BY ANY PERSON WITHOUT MOODY'S PRIOR WRITTEN CONSENT.

All information contained herein is obtained by MOODY'S from sources believed by it to be accurate and reliable. Because of the possibility of human or mechanical error as well as other factors, however, all information contained herein is provided "AS IS" without warranty of any kind. MOODY'S adopts all necessary measures so that the information it uses in assigning a credit rating is of sufficient quality and from sources MOODY'S considers to be reliable including, when appropriate, independent third-party sources. However, MOODY's is not an auditor and cannot in every instance independently verify or validate information received in the rating process or in preparing the Moody's Publications.

To the extent permitted by law, MOODY'S and its directors, officers, employees, agents, representatives, licensors and suppliers disclaim liability to any person or entity for any indirect, special, consequential, or incidental losses or damages whatsoever arising from or in connection with the information contained herein or the use of or inability to use any such information, even if MOODY'S or any of its directors, officers, employees, agents, representatives, licensors or suppliers is advised in advance of the possibility of such losses or damages, including but not limited to: (a) any loss of present or prospective profits or (b) any loss or damage arising where the relevant financial instrument is not the subject of a particular credit rating assigned by MOODY'S.

To the extent permitted by law, MOODY'S and its directors, officers, employees, agents, representatives, licensors and suppliers disclaim liability for any direct or compensatory losses or damages caused to any person or entity, including but not limited to by any negligence (but excluding fraud, willful misconduct or any other type of liability that, for the avoidance of doubt, by law cannot be excluded) on the part of, or any contingency within or beyond the control of, MOODY'S or any of its directors, officers, employees, agents, representatives, licensors or suppliers, arising from or in connection with the information contained herein or the use of or inability to use any such information.

NO WARRANTY, EXPRESS OR IMPLIED, AS TO THE ACCURACY, TIMELINESS, COMPLETENESS, MERCHANTABILITY OR FITNESS FOR ANY PARTICULAR PURPOSE OF ANY SUCH RATING OR OTHER OPINION OR INFORMATION IS GIVEN OR MADE BY MOODY'S IN ANY FORM OR MANNER WHATSOEVER.

MIS, a wholly-owned credit rating agency subsidiary of Moody's Corporation ("MCO"), hereby discloses that most issuers of debt securities (including corporate and municipal bonds, debentures, notes and commercial paper) and preferred stock rated by MIS have, prior to assignment of any rating, agreed to pay to MIS for appraisal and rating services rendered by it fees ranging from \$1,500 to approximately \$2,500,000. MCO and MIS also maintain policies and procedures to address the independence of MIS's ratings and rating processes. Information regarding certain affiliations that may exist between directors of MCO and rated entities, and between entities who hold ratings from MIS and have also publicly reported to the SEC an ownership interest in MCO of more than 5%, is posted annually at www.moodys.com under the heading "Shareholder Relations — Corporate Governance — Director and Shareholder Affiliation Policy."

For Australia only: Any publication into Australia of this document is pursuant to the Australian Financial Services License of MOODY'S affiliate, Moody's Investors Service Pty Limited ABN 61 003 399 657AFSL 336969 and/or Moody's Analytics Australia Pty Ltd ABN 94 105 136 972 AFSL 383569 (as applicable). This document is intended to be provided only to "wholesale clients" within the meaning of section 761G of the Corporations Act 2001. By continuing to access this document from within Australia, you represent to MOODY'S that you are, or are accessing the document as a representative of, a "wholesale client" and that neither you nor the entity you represent will directly or indirectly disseminate this document or its contents to "retail clients" within the meaning of section 761G of the Corporations Act 2001. MOODY'S credit rating is an opinion as to the creditworthiness of a debt obligation of the issuer, not on the equity securities of the issuer or any form of security that is available to retail clients. It would be dangerous for "retail clients" to make any investment decision based on MOODY'S credit rating. If in doubt you should contact your financial or other professional adviser.

